

## Shop. Learn. Experience.



2022 Virtual Sewing & Stitchery Expo



sewexpo.com

**(7) (9) (0)** 

@sewexpo

y

@expo\_sew

Join us online! Mar.2-62022

Ticket sales start Jan.11





SATURDAY, 4:00-5:00 PM (PT)

**Jenny Doan** Missouri Star Quilt Company

**SATURDAY, 6:00-7:00 PM (PST)** 

Join Jenny Doan of Missouri Star Quilt Company as she shares a slice of her quilting story then welcomes your questions about life, family, and of course, quilting.

Jenny, and her husband Ron, both grew up in California and that's where they started their family. They loved their home state, but with each passing year it became more and more expensive to live there.

In 1995, they decided to make some changes to help their family thrive and packed up to begin a new life across the country. With a mix of worry and excitement, they packed up their seven kids and drove across the country to rural Missouri.

Today, Jenny is the smiling face of Missouri Star Quilt Company. Stitching together simplified quilts full of love and laughter, she makes quilting friendlier than ever before. With nearly 800,000 YouTube subscribers and more than 200 million views to date, Jenny has sparked enthusiasm for quilting across the globe.

Saturday Night In! VIP Experience SATURDAY, 4:00-5:00 PM (PST)

Join Jenny for a behind the scenes tour of her sewing studio, a sneak peek at the projects she's working on, and meet "Mr. Jenny", her loving husband, Ron Doan. You won't want to miss the fun!

Just 30 lucky guests will get an **exclusive one-hour VIP Experience** with Jenny and Ron Doan! Your experience includes an exclusive Q&A with Jenny Doan, and swag bag mailed to you in advance and tickets to the **Quilter's Night Out** evening event, too! Your swag bag is filled with goodies from our sponsors, a one year subscription to BLOCK, a commemorative champagne flute, treats to enjoy during the **VIP Experience**, and more! Quantities are limited—reserve your spot early!

\$40



## Things to Know

#### What is Virtual Expo?

The Virtual Sewing & Stitchery Expo brings the best parts of Expo to your home or studio! The virtual platform is accessible via desktop, laptop, or smart phone. We know that virtual is a different way to do Expo, and we'll be there to help troubleshoot technological issues in every class and event during the show!

General admission is \$30 and includes access to the Virtual Expo platform for all five days of Expo, including the Virtual Vendor Floor, Free Stage classes, and daily entry in the machine door prize drawing! You can also purchase class and event tickets to complete your Expo experience.

To participate in classes, interactive virtual vendor booths, and the Free Stage, you will need to sign up for a free Zoom account, have a computer or phone with the Zoom app installed and updated to the latest version, and a high-speed internet connection; tablets are not recommended. The virtual platform will be available starting in February.

### Ticket sales begin January 11!

#### Classes (page 5)

Whether you want a 45-minute introduction or a 2.5-hour or 4-hour dive into a project, there is a Virtual Expo class for you. All One Needle classes—and those marked "All skill levels"—are a great place to dip your toe in and gain confidence! Perfect your skills with classes marked "Intermediate." All purchased classes will be recorded and will remain available for 30 days after Virtual Expo. Items with a button (①) next to them have been updated since original publication.

**Project Kits.** Where required, project-specific kits will be available for purchase directly from your instructors' website or store. Listed kit fees may not include shipping. Information on how to purchase kits will be provided along with your registration. Registration for kit classes is strongly recommended by February 4 to allow time for shipping. Registering after this date may result in kits not arriving prior to Expo.

**Student Supplies.** Additional materials listed under Student Supplies are the responsibility of the student. We recommend students in hands-on classes also prepare a work area with good task lighting, and select a stable, easily visible location for their device. Please note: Some classes may require a sewing machine, serger, or other sewing tool. These will be noted in the class description. Make sure you come to class with your sewing machine or serger ready to sew.

**Basic Sewing Supplies.** Some classes include "Basic Sewing Supplies" under Student Supplies. Students should have these items ready for use (see list below Three and Four Needle class descriptions). You can purchase supplies from the retailer of your choice. A list of Virtual Expo vendors is available on page 33.

**Homework.** Some classes may also require prep work before class time. If there is homework indicated in the catalog, it is a general outline of tasks required for each class. Full instructions, if necessary, will be sent to students after registration.

#### Virtual Vendor Floor (page 33)

Virtual Expo vendors will share new sewing products and services, offer limited Virtual Expo-only specials and savings, and more! You'll love all of the amazing products our vendors have found just for you. Each vendor will have two one-hour sessions where you can explore, shop, and ask questions. All Vendor Floor sessions will be recorded and will remain available for 30 days after Virtual Expo for all attendees.

#### Free Stage (page 28)

The Free Stage is an opportunity for everyone to learn and be inspired! Presenters will share tips and products to make your sewing life easier or feature trunk shows sure to renew your sewing passion. Free Stage classes will be recorded and will remain available for 30 days after Virtual Expo for all attendees.



We're giving away some truly amazing machines during Virtual Expo—and because the show is virtual this year, we'll even deliver right to your door!

To participate in our daily drawing, simply register to attend Virtual Expo. Winners will be randomly selected each day, and announced live at the Free Stage (page 28). **Need not be present to win.\*** 

PROVIDED BY QUALITY SEWING & VACUUM AND RESPECTIVE MANUFACTURERS

Baby Lock Celebrate
Retail Value \$2,499\*

Brother Innovís NQ1700E Retail Value \$2,499\*

Juki Haruka QVP (TL-18QVP)
Retail Value \$1,899\*

Viking Designer Jade™ 35
Retail Value \$1,399\*

Pfaff Smarter 260C

PRIZE PROVIDED BY OLISO

Oliso M2Pro Mini Project Iron + Ironing Board Cover Retail Value \$112\*

\*Need not be present to win. Door prizes will be awarded via random drawing from registered Virtual Expo attendees. Prize includes shipping to the winners home (U.S. and Canada only) or local pick-up directly from prize donor. Manufacturer suggested retail price. Prizes are not redeemable for cash. Any additional costs including, but not limited to, any taxes resulting from claiming this prize are the sole responsibility of the prize winner.



oliso



One Needle classes are lectures or demonstrations for all skill levels! They may introduce a new concept or technique or highlight a product or material. Classes will be taught in a concise, informative video lesson. Questions will be answered via a text chat sidebar. All classes are in Pacific Standard Time. Registered attendees for each class will have access to class recordings for 30 days after Virtual Expo.



**1201** Line 'Em Up

**Bobbi Bullard Bullard Designs** 

FRIDAY, 1:00-1:45 PM (PST) SUNDAY, 4:00-4:45 PM (PST)

Expand your machine embroidery skillset by learning how to stitch a perfect continuous

line. With the continuous line you can add a delicate floral edge to the hem of your pillowcase or a vibrant ornamental stripe to your favorite pants. Learn to stitch a perfect continuous line using designs made for that purpose as well as how to convert designs you already own into continuous lines using tools you receive in class. Enjoy a tour of projects enhanced by continuous lines.

Intermediate.

**1202** The Embroidered Quilt Story

**Bobbi Bullard Bullard Designs** 

THURSDAY, 4:00-4:45 PM (PST) SATURDAY, 3:00-3:45 PM (PST)

The embroidery machine is the perfect tool for creating breathtaking quilts. Explore

options for complementing your embroidery designs with piecing. View enhanced versions of paper piecing created on the embroidery machine. Learn the Quilt-As-You-Go technique used with the embroidery machine. The class will address what is required for perfect quilting in the hoop. All attendees will be given a document with Bobbi's instructions for the Quilt-As-You-Go technique.

Intermediate.

1203 Sewing Machines, Needles and Threads: What You Need to Know

Steve Butler

Clover Needlecraft

THURSDAY, 11:00-11:45 AM (PST) SATURDAY, 8:00-8:45 AM (PST)

Sewing machines have amazing capabilities, sewing machine needles

exist for every conceivable application, and threads are over the top. But how do you make them all work together? Learn how threads are made and how their characteristics affect your every stitch. Understand needle size designations and the specific applications for each style. Review the factors that affect the operation of your sewing machine and how to make machine, needles, and threads all work together.

Intermediate.

**1204** Tool School: Necessary Notions

Steve Butler

Clover Needlecraft

FRIDAY, 12:00-12:45 PM (PST) SUNDAY, 2:00-2:45 PM (PST)

With a full complement of both the new and the well-established sewing notions

available to us, the most challenging creative techniques have become routine. Fashion, quilting, heirloom, crafts or home decor all have necessary notions that will help you achieve your creative intent! See all of the latest sewing and craft notions and tools that Steve has in his creative tool box and learn how to apply them to achieve your creative aspirations.

Intermediate.









#### **1205** Cool Featherweight Gadgets and Gizmos

#### Lois Hallock

Clearview Designs

THURSDAY, 6:00-6:45 PM (PST) SATURDAY, 4:00-4:45 PM (PST)

Featherweight sewing machines are an engineering marvel and continue

to be the go-to machine for quilters and sewists to this day. Innovative tools continue to be invented that when married to these machines raise the bar on utilizing your featherweight to its fullest. Learn which tools work and how to use these tools efficiently to increase your featherweight sewing enjoyment.

All skill levels.

1206 Sew and Go: Portable Compact Sewing

#### Lois Hallock

Clearview Designs

THURSDAY, 3:00-3:45 PM (PST) FRIDAY, 5:00-5:45 PM (PST)

Take advantage of distraction-free sewing to improve your focus and expand your

creativity. Set up a temporary sewing space at a friend's house, vacation cabin, recreational vehicle, or in the corner of any room in your house, use these compact new tools and storage techniques to ensure your successful sewing day. Set up in an instant and pack away just as fast for a quick getaway.

All skill levels.

#### 1207 Making Negative Positive!!

#### Jane Hauprich

Stitch By Stitch Custom Quilting

FRIDAY, 9:00-9:45 AM (PST) SATURDAY, 9:00-9:45 AM (PST)

Are you afraid of negative space? Do you know how to handle negative space?

Negative space can lend such a great area to quilt in! Let me share with you how to handle negative space and take your fears away! Don't let that wide open space scare you anymore!!

All skill levels.

#### **1208** Achieving Success in Pattern Alteration

#### Lorraine Henry

Lorraine Henry /Two Easy Tape Company/ Conselle

FRIDAY, 2:00-2:45 PM (PST)

There is an order to follow in making pattern alterations that will make all the difference

in achieving successful fit. Changes will fall into place almost like magic. Watch a demonstration of altering a pattern for a figure with multiple figure variation which so many of us have. It works wonders for figures needing asymmetrical changes. This remarkable development will change your fitting experiences for good!

Youth appropriate.



#### 1209 Taking Fit to Fabulous

Judy Kessinger FitNice

THURSDAY, 9:00-9:45 AM (PST) FRIDAY, 3:00-3:45 PM (PST)

The definition of camouflage is to disguise or conceal! Tim Gunn says, "I have my

mantra about silhouette, proportion, and fit. I believe that when they are in harmony and balance, you'll look great in anything." Just talking about figure shape is not the answer—so let's examine the easy way to achieve that best of you look. Fashion is not a size anything—don't try to hide the obvious but emphasize your blessings.

All skill levels.

#### 1210 The Doctor is IN the House

Judy Kessinger FitNice

THURSDAY, 12:00-12:45 PM (PST) FRIDAY, 10:00-10:45 AM (PST)

Did you quit sewing for yourself? Do you have issues with getting garments to fit?

Learn to work with just five pieces for your entire wardrobe. One that fits and is comfortable. The Fit Doctor is ready for class and will cover the most common issues and how to fix them. The prognosis—your garments will come alive and compliment your body instead of just covering it.

Intermediate.

#### **1211** Ice Dyeing 101

#### Cheryl Kuczek

Paradiso Designs

THURSDAY, 9:00-9:45 AM (PST) SATURDAY, 5:00-5:45 PM (PST)

Look into all the possibilities of ice dyeing that result the coolest hand dyed creations.

What is the difference between ice and dip dyeing? What are dynamic fabrics where the fabric weave can act like a resist? Learn about relevant these dyeing techniques and more. Then get started on vintage linens and stained garments that have a lot of life left!

Youth appropriate.





#### **1212** Armhole and Sleeve Relationships

#### Susan Lazear

Cochenille Design Studio Software and Design Aids

THURSDAY, 4:00-4:45 PM (PST) SATURDAY, 12:00-12:45 PM (PST)

If you alter patterns, or want to draft them

'from scratch', this class will teach you the basics of armhole and sleeve combinations and relationships. Understand how changes made to the armhole affect the sleeve and enjoy learning how to develop/create a multitude of armhole/sleeve styles. Learn to choose the right armhole for the right figure or occasion.

#### Intermediate.

#### **1213** From Picture to Pattern

#### Susan Lazear

Cochenille Design Studio Software and Design Aids

FRIDAY, 4:00-4:45 PM (PST)

how easy the process can be.

Wouldn't you love to make a pattern for a garment you see online or in a store window? Susan will show you how to analyze photos and pictures to determine how one creates them, either by modifying existing patterns, or by creating your own with pattern software. Learn how to analyze your fit preferences, determine the design details, and translate these to a pattern. You will be amazed at

#### Intermediate.

#### 1214 How Body Measurements Relate to Your Pattern

#### Susan Lazear

Cochenille Design Studio Software and Design Aids

FRIDAY, 11:00-11:45 AM (PST) SUNDAY, 1:00-1:45 PM (PST)

A little knowledge up front goes a long way to fit and great looking clothing. In this lecture/demonstration, you will learn how to take several key and meaningful body measurements. Then, we will take it one step further to discuss which parts of a pattern (whether knit or sewn) are impacted by proper and improper measurements. You will leave with a greater understanding of why some patterns work and others don't, and you can apply your knowledge to correct patterns, based on your measurements.

#### Intermediate.

#### 1215 Fit and Sew Custom Jeans

#### Pamela Leggett

Pamela's Patterns, LLC

THURSDAY, 5:00-5:45 PM (PST) SATURDAY, 5:00-5:45 PM (PST)

There is nothing like wearing a great fitting pair of jeans. The new book, Fit and Sew

Custom Jeans, is your definitive guide to making jeans that have the fit and style you crave. It all starts with a great fit, and the Palmer/Pletsch tissue fitting will address every issue with the fit-as-you-sew method. After fit, it's the details that count. Learn how to sew detailed seams, topstitching, zipper, pockets, waistband, bartacks, and hems. Get great ideas for modifying the style and details!

#### Youth appropriate.

#### 1216 Tankini DIY

#### Pamela Leggett

Pamela's Patterns, LLC

THURSDAY, 11:00-11:45 AM (PST) SATURDAY, 11:00-11:45 AM (PST)

In search of a well-fitting swimwear solution? DIY a couple of Pamela's Patterns

and create a tankini! Start with The Perfect Tank Top pattern, adjust the facing and choose between two interior options—a shelf bra or add bra cups for a more structured feel. Hollywood Undies will do double duty as a great bathing suit bottom. It is full coverage at the legs and bottom, features shapewear control and a wide waistband. Finish the look with an optional swim skirt for a little extra coverage!

#### All skill levels.

#### **1217** The Cascade Coatigan

#### Pamela Leggett

Pamela's Patterns, LLC

THURSDAY, 8:00-8:45 AM (PST) FRIDAY, 8:00-8:45 AM (PST)

Is it a coat? Or a cardigan? How about a Coatigan! Start with Pamela's Patterns

Cascade Cardi and learn how to transform it to make this classic style to wear through many seasons. You will learn how to choose the fabric, redesign the basic pattern, do interesting seaming techniques, add channel stitching, and finish off with a choice of pockets. This Coatigan is an investment piece and truly a showstopper!

All skill levels.











#### 1218 A Bag of Tricks: Using the Right Feet

Linda McGehee

Ghee's

THURSDAY, 10:00-10:45 AM (PST) SATURDAY, 9:00-9:45 AM (PST)

The myriad of sewing machine feet and accessories available make basic sewing

and creative embellishment far easier than ever before! The proper foot makes formerly not-so-simple tasks come alive with ease, increasing efficiency and accuracy. It is fun to achieve delightfully original & stunning results for garments, quilts, handbags, crafts and more. You can relax when you let your feet do the sewing—it's an adventure the easy way! All machines are represented with Linda's lecture of favorite feet.

Intermediate.

#### **1219** Addicted to Bags!

Linda McGehee

Ghee's

THURSDAY, 12:00-12:45 PM (PST) SATURDAY, 3:00-3:45 PM (PST)

Almost, since the beginning of time, women have used a bag, tote, or pocket

of some sort to carry their necessities. As times have changed, there are new styles for the modern lady and world. Explore some of the new styles to make a bag uniquely your own. Copy techniques from expensive ready-made bags and use hardware that makes your bag look like it came from an expensive boutique! We have several new bag patterns that are creative, fun, and fast. Handbags are the rage. You need more than one!

Intermediate.

#### **1220** More Machine Quilting in Sections

Marti Michell

From Marti Michell/Michell Marketing

THURSDAY, 1:00-1:45 PM (PST) SATURDAY, 11:00-11:45 AM (PST)

Tired of pushing a great big guilt through the tiny opening on your machine? Take

this opportunity to review in lecture/trunk show format the many techniques Marti pioneered in both her best-selling 2002 book Machine Quilting in Sections and now her 2020 companion MORE Machine Quilting in Sections. Whether you want the satisfaction of finishing your own quilts or prefer to "pay yourself" this class is for you. Whatever quilting style you prefer, there are methods for quilting in sections.

Intermediate.



Sandra Miller

Cutting Line Designs

FRIDAY, 10:00-10:45 AM (PST) SATURDAY, 10:00-10:45 AM (PST)

Maybe your fabric is neatly folded on shelves, or it's carefully hung in a closet.

Sometimes you take a favorite piece out and stroke it lovingly, then put it back. We all have those wonderful finds, but we just aren't sure what to do with them. Sandy has lots of ideas for you. She'll discuss fabric types, drape, weaves, nap, repeats, and other fiber characteristics. She'll talk about helpful notions and interfacings, and she'll suggest patterns appropriate for various types of fabrics.

Intermediate.

#### **1222** All About Skirts

Laura Nash

Sew Chic Pattern Co

THURSDAY, 2:00-2:45 PM (PST) SATURDAY, 4:00-4:45 PM (PST)

This class is a dictionary for skirt identity. From terms and standards for length and

width, proportion, and category types, students learn to identify grain, and how pattern, fabric, and grain impact the drape and structure of your project. Whether sewn to a bodice or a waistband, discover which silhouettes will best compliment the figure.

Youth appropriate.

**223** Class Canceled

**224** Class Canceled

Class Canceled

Class Canceled

1225 Perfection in Ponte

seasonless, and ridiculously easy to sew. Ideal for dress-up or comfort-casual lifestyles. Learn to identify high-performance ponte that eliminates any bagging and pilling. Explore speedy yet stylish seams, edge finishes, waistline treatments, decorative details, and more. Create the foundation of a year-round Capsule Wardrobe in a weekend.

Intermediate.



#### **1226** Picking Perfect Prints

#### Nancy Nix-Rice (Litz)

Nancy Nix-Rice Wardrobe Consulting

FRIDAY, 3:00-3:45 PM (PST)

Prints can be seductive on the bolt, but too many prints equals a closet full of nothing to wear. But a great print can anchor a

coordinated—and flattering—wardrobe. Nancy's "points of connection" concept identifies prints that showcase your unique personal characteristics—color temperature, value, and contrast, body scale, facial structure, fashion personality, and more. A 12-point checklist guarantees you'll buy and sew only optimal prints—those that most flatter and showcase you.

All skill levels.

#### **1227** Perfect Piping

Vaune Pierce

Vaune

FRIDAY, 8:00-8:45 AM (PST) SATURDAY, 2:00-2:45 PM (PST)

The difference between designer clothing and everything else can be summed up in

one word... details! Perfect Piping will show you how to add perfect piping to your garments. Whether on a collar, cuff, neckline, hem, or lining, learn how to transform boring to beautiful! Learn quick and easy techniques for choosing prints and making your own piping, then applying them to your garment. This seminar will have you making Perfect Piping in no time and your garments will have a high end boutique look!

All skill levels.

#### 1228 SCHMETZ, What Needle Do I Use?

**Rhonda Pierce** 

SCHMETZ Needles

THURSDAY, 8:00-8:45 AM (PST) FRIDAY, 4:00-4:45 PM (PST)

Confused about what needle to use? What do all those numbers mean on the

needle package? Is changing the needle really important before it breaks? Successful sewing is often about paying attention to the little things—like the needle in your sewing machine. Learn how this little piece of steel can solve some very big problems, including broken threads, skipped stitches, and puckered fabrics. Your sewing machine is an investment and protection begins by using the very best needle. Sew SCHMETZ!

Intermediate.

1229 Class Canceled

**1230** Class Canceled



**1232** Dress Form Draping

Joe Vecchiarelli

French European, Inc

THURSDAY, 2:00-2:45 PM (PST) SUNDAY, 11:00 - 11:45 AM (PST)

Discover how to start with a dress form and drape it to fit your figure. Joe Vecchiarelli

will show you how to create your own fitted princess line garment for comfort and style. We will take the fitted drape and convert it into a slopper. You will learn not only how to design a garment but also gain insight into going from form to fashion with confidence in the fit and comfort of the garment.

All skill levels.

**1233** How Body Forms are Made and Why It Matters

Joe Vecchiarelli

French European, Inc

THURSDAY, 10:00-10:45 AM (PST) SATURDAY, CANCELED

Have you ever really thought about a dress form? Dress forms can be made

from various types of materials, both internally and externally. The materials used to construct the form make an impact on the durability, shape, and the accuracy of the body form itself. Join Joe on this fascinating look at how and why dress forms are constructed the way they are.

All skill levels.



Class

Canceled

Class

Canceled

Class

Canceled



## 1234 How to Fit a Dress Form to Your Body Shape

Joe Vecchiarelli

French European, Inc

THURSDAY, 5:00-5:45 PM (PST) SATURDAY, 10:00-10:45 AM (PST)

Learn to make simple adjustments on the body form to fit your shape immediately, eliminating the frustrations of fitting the pattern to your shape. One dress form can become your body shape in seconds, making fitting faster and more accurate.

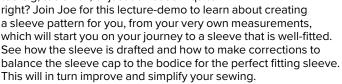
All skill levels.

#### **1235** The Sleeve

Joe Vecchiarelli French European, Inc

FRIDAY, 1:00-1:45 PM (PST) SUNDAY, 9:00-9:45 AM (PST)

Have you struggled with sleeves that are too big, too small, or just don't seem quite



All skill levels.

#### **1236** Perfection Pressing Techniques

Eloise Wagers
Clover Needlecraft

FRIDAY, 12:00-12:45 PM (PST) SUNDAY, 8:00-8:45 AM (PST)

Pressing techniques and the tools that support them are essential to create more

perfect outcomes. These skills are as important as sewing itself. Learn how to use the right tools and techniques for your projects. The do's and don'ts and skills for future projects. also covered are the features to look for in selecting ironing equipment and how to care for them and their accessories.

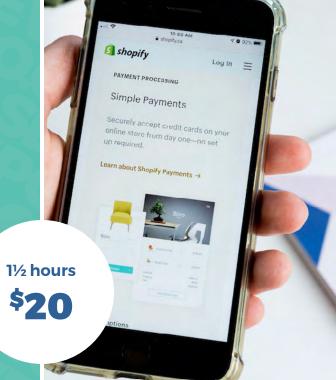
Youth appropriate.







Looking for a little more detail? Our Two Needle classes offer a deeper dive into a sewing topic or short project. They may explore techniques on sewing machines or sergers, or cover handwork, such as fitting, beading, hand-sewing, or another applied technique. While instructors may demonstrate on their machines, sewing machines are not required for these classes. Registered attendees for each class will have access to class recordings for 30 days after Virtual Expo.

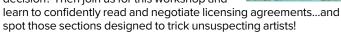


#### **2201** How to Review and Negotiate a Licensing Contract

Kiffanie Stahle the artist's J.D. LLC

FRIDAY, 11:00-12:30 PM (PST)

Have you ever wondered if signing this licensing agreement is a good business decision? Then join us for this workshop and



All skill levels.

**2202** How to Take Action Against a Copycat

Kiffanie Stahle the artist's J.D. LLC

FRIDAY, 5:00-6:30 PM (PST)

Do you know the smartest action to take when a copycat strikes? Learn to confidently assess when going after

your copycat is worth the mental, emotional, and financial investment... and which of seven possible action steps gives you the best chance of success!

**2203** Nuts and Bolts of Selling Online

Kiffanie Stahle

the artist's J.D. LLC

SATURDAY, 2:00-3:30 PM (PST)

Do you know what it takes to sell your products or services online on the legal up and up? Join us for this workshop where you'll

discover the basics of what you need to know to sell your products or services online. You'll also learn how to decide which laws you need to care about and how to navigate the sales tax minefield.

All skill levels.

**2204** Draping the Best Fitting Pants

Joe Vecchiarelli

French European Inc

FRIDAY, 9:00-10:30 AM (PST)

Learn to do a simple drape to make straight leg, tight fitted and palazzo pants. No matter your body size or type, these

techniques will fit your shape and eliminate pesky pants pattern frustrations. Joe will also show you tips and tricks for simple self-measuring to create pants muslin.

All skill levels.













#### 2205 Serger Specialty Feet

#### Gail Yellen

Gail Patrice Design

FRIDAY, 2:00-3:30 PM (PST)

Serger specialty feet make us all look like better sewists than we might be. These highly engineered feet make precise serging a



breeze. Just because a foot has one name doesn't mean it can't do lots of other techniques. Use a piping foot for a zipper insertion. A cording foot makes quick work of wire edge ribbon or customized decorative cording for couching. More feet will be demonstrated. They're all amazing and easier to use than you think!

Intermediate.

2206 Thick Decorative Threads in your Sewing Machine & Serger? Yup—You can do it!

#### Gail Yellen

Gail Patrice Design

#### THURSDAY, 2:00-3:30 PM (PST)

Didn't think you could embellish with 12-wt. decorative threads in your sewing machine or serger? Surprise! No embroidery unit



required! With the correct needle, stitch settings and stabilizer, you can stitch beautiful motifs using your built-in sewing machine stitches. It's even easier in overlock or coverstitch mode on your serger. I'll show you how to use these threads successfully on a sewing machine and serger. It will open a world of embellishment possibilities. Q & A time included.

All skill levels.

# Three Needle 355es

Three Needle classes offer a creative hands-on learning experience. They may be taught on sewing machines or sergers, or cover handwork, such as fitting, beading, hand-sewing, or another applied technique. Some classes may require homework before Expo to ensure students are ready for success. Please note the kit and supply list, and tune into class with all of your required tools ready to go! Registered attendees for each class will have access to class recordings for 30 days after Virtual Expo. We recommend registering for classes that require kits by February 4 to allow time for shipping.



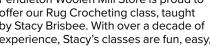
• 3258 Pendleton Woolen Mill Store Rug Crochet

#### Stacy Brisbee

Pendleton Woolen Mill Store

THURSDAY, 2:00-4:30 PM (PST)

Pendleton Woolen Mill Store is proud to offer our Rug Crocheting class, taught by Stacy Brisbee. With over a decade of



experience, Stacy's classes are fun, easy, and tailored for all ages and experience levels. This class will teach out how to crochet a rug using our wool selvage from our local Mills. All are welcome, so sit back, relax, and let the crochet take you away!

\$25 kit fee. Wool selvage, crochet hook, instructions All skill levels.

**3201** Kid Made: Funny Face Zipper Pouches

#### Carisa Brunner

Made Sewing Studio

#### SATURDAY, 11:00 AM-1:30 PM (PST)

Why have a boring pencil pouch when you can have a supper awesome pencil pouch with a face on it that you made yourself! Lips,

mustache, monster face... let's put your personal touch on it. In this class, we will go over the sewing basics, sewing safety, the ins and outs of using the sewing machine, appliqué, zippers, and so much more!

2 \$20 kit fee. Fabric, zipper, notions Youth appropriate. Sewing machine required

• 3202 Class Canceled

Carisa Brunner Made Sewing Studio

Class Canceled 3203 Kid Made: Reversible Knot Tote

#### Carisa Brunner

Made Sewing Studio

SUNDAY, 11:00 AM-1:30 PM (PST)

What makes something reversible? How do we even do that?! The Reversible Knot Tote is a great way to uncover the mysterious world of

reversibility, as well as a wonderful introduction to sewing for kids! In this class, we will go over the sewing basics, sewing safety, the ins and outs of using the sewing machine, and how we make something reversible. All this is possible while making this sassy little addition to our wardrobe!

📀 **\$20 kit fee.** Fabric, notions

Youth appropriate. Sewing machine required

**3204** Pin Tucks, Pin Tucks and Yes, More Pin Tucks!

#### Kandi Christian

Sew Timeless

FRIDAY, 11:00 AM-1:30 PM (PST) SUNDAY, 2:00-4:30 PM (PST)

Twin needles aren't just for sewing straight lines and they're not just for heirloom sewing

either, but for pin tucks—they're perfect. While making a contemporary pillow, you'll sew pin tucks in serpentine arcs, splashes, and concentric circles to create fantastic effects. We'll turn on the cameras so you can show off what you did and see others.

\$15 kit fee. 100% cotton batiste fabric in two colors, buttons, complete instructions

Student supplies. Basic Sewing Supplies\*, small cotton terrycloth towel, two spools of lightweight thread, size 2,0/80 twin needle

All skill levels. Sewing machine required



If your class calls for **Basic Sewing Supplies**, you should be prepared with the following items:

• fabric & paper scissors • sewing needles

thread

- pins/clips
- · seam ripper seam gauge
- ruler/measuring tape pencil & notepad

#### **Optional Extras**

#### **3205** Fit Your Belly and Your Booty in Draw String Pants

Jessica Cramer

Chambray Blues Sewing

THURSDAY, 11:00 AM-1:30 PM (PST) SATURDAY, 8:00-10:30 AM (PST)

Students will learn how to make pattern adjustments for a full tummy, or hips to fit

using the Joleene Linen Yoga Waist Pant by Chambray Blues Sewing. We will cut out and sew the pants in class learning how to make slash pockets, elastic waist with optional draw string. Pants can be made long or into shorts.

\$50 kit fee. 3 yards woven fabric (linen is perferred), 1 yard elastic, Gutterman cotton sewing thread

Student supplies. Basic Sewing Supplies\*, iron & ironing board or pad

Homework. Pattern should be printed and cut to size before class. We will use the pattern to make any needed fit adjustments before cutting out of fabric. We will need paper for making pattern adjustments.

Intermediate. Sewing machine required

#### **3206** Zip it! Take Your Robe to the Next Level

Jessica Cramer

Chambray Blues Sewing

FRIDAY, 2:00-4:30 PM (PST) SUNDAY, CANCELED

Students will sew a zip front robe in class. They will learn how to work with knits,

pockets, sew facings, cuffs, and install a long zipper. Students may purchase optional fabric kits from the teacher for this class.

**\$60 kit fee.** Jasmine Zip Front Robe pattern from Chambray Blues Sewing, 4 yards Minky or similar fabric, 1 yard interfacing, 36" separating zipper, Gutterman cotton sewing thread

Student supplies. Basic Sewing Supplies\*, iron & ironing board or pad

Homework. Cut out the pattern before class and make any needed adjustments prior to the class.

Intermediate. Sewing machine required

#### **3207** Beginner Serging

Pam Damour

The Decorating Diva

THURSDAY, 5:00-7:30 PM (PST) SUNDAY, 8:00-10:30 AM (PST)

Step into the world of serging gently with Pam Damour, as she shows how much fun

and easy sewing on a serger can be. You'll make three very easy projects on the serger while learning basic skills and techniques that will stay with you a lifetime. Your kits will have everything you need, so there's no prep required!

\$25 kit fee. All fabrics, zippers, stabilizers and instructions to make three projects

Student supplies. Basic Sewing Supplies\*, iron & ironing board or pad All skill levels. Serger required



Pam Damour

The Decorating Diva

THURSDAY, 8:00-10:30 AM (PST) SATURDAY, 2:00-4:30 PM (PST)

This great little clutch is an elegant accessory and easy as pie to make. And

of course, if zippers have intimidated you at any point, you will quickly become their master during class. The Chrissie Clutch features zipper pockets made with Pam's metallic zippers and pulls, a lining, and strap option. The flat bottom, made by boxing the corners, allows it to stand on its own and the generous 11×7½-inch size has room for all essentials. Perfect!

\$25 kit fee. Everything needed to complete the bag (fabric, lining, decorative zippers, pattern)

Student supplies. Basic Sewing Supplies\*, iron & ironing board or pad All skill levels. Sewing machine required

#### **3209** 3D Wildflower Embroidery

Melissa Galbraith

**MCreativeJ** 

THURSDAY, 2:00-4:30 PM (PST) SUNDAY, 2:00-4:30 PM (PST)

Let's create whimsical wildflowers! Learn to embroider a playful bunch of wildflowers

in this online embroidery workshop with fiber artist Melissa Galbraith of MCreativeJ. This two and a half hour, hands-on workshop covers a variety of beginner-friendly embroidery stitches and each attendee will receive a full kit. Kits include a wooden embroidery hoop, transfer design, sewing pins, an embroidery needle, full skeins of embroidery thread, a cream cotton fabric, pins, and backing materials.

**\$20 kit fee.** Beechwood embroidery hoop, cream fabric, transfer design, embroidery needle, sewing pins, fulls skeins DMC thread, felt, sawtooth hook, printed instructions

Student supplies. Basic Sewing Supplies\* Intermediate.

#### **3210** Bee T-Shirt Embroidery

Melissa Galbraith

MCreative I

THURSDAY, 5:00-7:30 PM (PST) SATURDAY, 2:00-4:30 PM (PST)

Have you ever wanted to add embroidery to your t-shirt? Well now you can! Join fiber

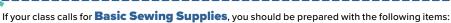
artist Melissa Galbraith of MCreativeJ in a workshop. You'll learn the leaf stitch, back stitch, satin stitch, and stem stitch to create this bee and leaf design, specifics of how to embroider on clothing, and tips and tricks to making your embroidered clothing last.

\$18 kit fee. Beechwood embroidery hoop, transfer design, full skeins DMC embroidery thread, sewing needle, iron-on stabilizer, printed instructions

**Student supplies.** Basic Sewing Supplies\*, a t-shirt or additional garment to embroider

All skill levels.





- seam ripper
- ruler/measuring tape





• fabric & paper scissors • sewing needles thread

pins/clips

seam gauge

· pencil & notepad

#### **3211** Stitch a Mini Landscape Pin

#### Melissa Galbraith

MCreative I

FRIDAY, 11:00 -1:30 PM (PST)

SUNDAY, CANCELED

Wear your flair! That's right, in this hands-on class you'll learn how to stitch your own

hand embroidered pin. You will receive a surprise pin shape and materials to create their own piece of wearable desert art. Fiber artist, Melissa Galbraith of MCreativeJ will share her hand embroidery expertise, tips, and tricks to help you create your own unique pin. Come with landscape design ideas in mind.

**\$18 kit fee.** Beechwood embroidery hoop, yellow pattern cotton fabric, transfer pen, sewing needle, 3-piece pin setting, full skeins DMC embroidery thread, and printed instructions

Student supplies. Basic Sewing Supplies\* All skill levels.

#### **3212** Fast and Fun Fat Quarter Storage Containers

#### Lois Hallock

Clearview Designs

FRIDAY, 11:00 AM-1:30 PM (PST) SUNDAY, 2:00-4:30 PM (PST)

Let your fabric stash help you get organized! Use your fabric to make pretty fat quarter

storage containers that fit in drawers and on bookshelves. After you learn the techniques in this class, you can modify the dimensions to make many sizes of storage containers to fit your spaces and organizing needs. These make great gifts too!

\$28 kit fee. Fat quarter box pattern, ½ yard Bosal double sided fusible foam, 20 Mini Wonder clips

Student supplies. Basic Sewing Supplies\*, iron & ironing board or pad, rotary cutter & mat, ½ yard of striped fabric, ½ yard of accent fabric, 1/4 yard of contrasting fabric, matching or contrasting thread

Intermediate. Sewing machine required

#### 3213 Block Pouch

#### Sue Hanson

Trackside Quilting

FRIDAY, 2:00-4:30 PM (PST) SUNDAY, 8:00-10:30 AM (PST)

This great block pouch pattern designed by my good friend Sue Colley has many uses.

Originally it was designed to keep your finished blocks organized and neat while working on sashing and borders etc. The pattern has several different sizes and works great for a project bag for handwork as well. I will show you my easy hack for putting zippers in.

\$25 kit fee. Everything you need to make the bag (fabric, clear vinyl, batting, zipper, binding clips and pattern)

Student supplies. Basic Sewing Supplies\*, rotary cutter & mat

Youth appropriate. Sewing machine required



Class Canceled

#### **3215** Sewing the Sulky Perfect Tee

#### Heidi Hilmerson

So Sew English Fabrics

THURSDAY, 11:00 AM-1:30 PM (PST) SATURDAY, 11:00 AM-1:30 PM (PST)

The Sulky Perfect Tee is the ideal project for the confident beginners. Diving into

apparel sewing with a basic knit tee is a great way to build your skills and your wardrobe! We will walk you through each step of preparation for class and garment construction to help you become more confident in sewing with knit fabrics.

\$35 kit fee. 3 yards of Oakley Sweater Knit Fabric, Sulky Perfect Tee PDF digital pattern

Student supplies. Basic Sewing Supplies\*

**Homework.** Download, print, and assemble the PDF pattern. Pre-cut the pattern and fabric and arrive in class ready to sew! We will provide an extensive video tutorial as well as a private Facebook group where you can ask questions and receive one-on-one help.

Intermediate. Serger required

#### **3216** All The Secrets of Ice Dyeing

#### Cheryl Kuczek

Paradiso Designs

THURSDAY, 11:00 AM-1:30 PM (PST) SATURDAY, 11:00 AM-1:30 PM (PST)

This is one of the coolest kind of dveing ever done. A list of tools that you can find

from around the house will give you your set-up. You will learn about how to take advantage of fabric blends to create fabulous looks... often from linens you own, but may not realize have the potential to become luxurious!

💿 \$32 kit fee. Dye combo kit (3 colors), soda ash, professional laundry detergent, All the Secrets of Ice Dyeing booklet/instructions

Student supplies. An item to dye, a bin, wire rack, a bucket for soaking (two gallons)

Homework. Facebook Live to prep for class.

Youth appropriate.







If your class calls for **Basic Sewing Supplies**, you should be prepared with the following items:

- pencil & notepad

#### **Optional Extras**



#### **3217** Pleather Handbag Sewing Techniques

#### Cheryl Kuczek

Paradiso Designs

FRIDAY, 5:00-7:30 PM (PST) SUNDAY, 8:00-10:30 AM (PST)

Learn to sew pleather or faux leather with confidence to enhance your handbag creations.

There are many different types and grades of pleather. Cheryl will share with you her pleather sewing techniques, how to identify the correct pleather to use for your bag body, and straps. Learn the basics of cutting pleather, the correct thread tension and best stitch length, and sewing needles to use. This is a hands-on machine class.

😊 \$25 kit fee. Precut pleather pieces to practice six different techniques, stabilized muslin to do techniques on, Sewing Pleather booklet/instructions

Student supplies. Basic Sewing Supplies\*, rotary cutter & mat, chalk roller/marker

Homework. Facebook Live to prep for class. Youth appropriate. Sewing machine required

#### **3218** Watercolor Hand-Painted Fabrics

#### Cheryl Kuczek

Paradiso Designs

FRIDAY, 8:00-10:30 AM (PST) SUNDAY, 11:00 AM-1:30 PM (PST)

Dreamy translucent watercolor-like effects on fabric is a fun process, and here is your

chance to explore. A hands-on class to get your fingers wet and learn the freedom of connecting shapes and colors. This will give you the confidence to make your own textiles with the colors you love. Creating artistic yardage then turning it into garments or accessories will give you complete designer freedom!

💿 \$30 kit fee. ½ yard treated ready to paint cotton fabric, paints, felt tip, pencil, paper to practice drawing, Fabric Painting booklet/instructions, templates

Homework. Facebook Live to prep for class. Youth appropriate.

#### **3219** Adding Pizzazz to Your Patterns: Simple Pattern Making Techniques

Cochenille Design Studio Software and Design Aids

THURSDAY, 8:00-10:30 AM (PST) SATURDAY, 5:00-7:30 PM (PST)

Learn a few pattern making techniques that

can help you transform one garment style into another. Working with 1/4-scale basic patterns, students will learn how to add flare, create asymmetrical fronts, add a collar, alter an armhole style, and other techniques. You will slash, spread, tape, and create; and realize it doesn't take much to add your unique touch to a pattern.

Student supplies. Printer paper (15 sheets), paper scissors, Scotch® tape, measuring tape, ruler, pencil, manilla file folder, glue stick

Intermediate.

#### **3220** Pattern Alteration for Fit Challenges

#### Susan Lazear

Cochenille Design Studio Software and Design Aids

THURSDAY, 5:00-7:30 PM (PST) SATURDAY, 8:00-10:30 AM (PST)

With an ever-changing body, it is important

to understand the pattern adjustments necessary. The sequence involves figure/fit analysis, pattern adjustment, and test fit. Working with 1/4-scale basic patterns, learn how to adjust basic patterns for a variety of fit challenges which include forward shoulders, rounded back, full upper arm, large tummy, asymmetrical bodies, and so on. Even if you don't have a specific challenge (now)... there is value learned in how to analyze and adjust.

Student supplies. Printer paper, paper scissors, Scotch® tape, measuring tape, ruler, pencil, manilla file folder, glue stick

#### Intermediate.

#### **3221** Pamela's Serger Club: Finishing Touch Topper or Robe

#### Pamela Leggett

Pamela's Patterns. LLC

FRIDAY, 2:00-4:30 PM (PST) SUNDAY, 2:00-4:30 PM (PST)

Wear this versatile and classic style everywhere! As a robe, it is beautiful and comfy. As

a topper, it can take any ensemble and make it into a showstopper. The best part? It is completely created on the serger. You will want to make this for yourself and as gifts! The kimono style features a front band, tie belt, drop shoulder, and faux sleeve cuffs. Four-thread seaming, secured ends, unique hemming, and belt points will all be learned—skills that will translate handily into future projects!

O No kit. A supply list will be emailed to you with pattern, sizing, fabric, cutting, and serger set-up info. There will be pattern ordering and prep work, so make sure you allow enough time to be prepared for the class!

Student supplies. Basic Sewing Supplies\*

All skill levels. Serger required

#### **3222** Make a Stylish Bow Tote

**Christine Lindebak** Sewing and the City

FRIDAY, CANCELED SATURDAY, 8:00-10:30 AM (PST)

Whether you're completely new to sewing or just looking for a quick palette

cleaning project, this bow tote will make a stylish addition to your me-made wardrobe! Mix and match fabrics, make use of your larger scraps, or use a statement color or print to make a bag that is as unique as you! The bag is lined with a zippered security pocket inside. The straps tie into a bow at the shoulder giving you instant style. This bow tote also makes a lovely gift!

\$5 kit fee. Pattern/instructions

Student supplies. Basic Sewing Supplies\*, iron & ironing board or pad, 11/4 yards of 45" or wider fabric (cotton poplin preferred), 8" regular zipper, thread to match

Youth appropriate. Sewing machine required





• fabric & paper scissors • sewing needles

thread

- seam ripper
- ruler/measuring tape

**Optional Extras** 



pins/clips

seam gauge

pencil & notepad

#### **3223** Make a T-Shirt Using Only Your Serger!

**Christine Lindebak** Sewing and the City

- THURSDAY, 8:00 AM-10:30 AM (PST)
- FRIDAY, 8:00 AM-10:30 AM (PST)
- SATURDAY, CANCELED

Ready to expand the limits on what you can

do with your serger? Our sergers can do so much more than just finish seams! In this class, we're going to make a t-shirt using only our sergers—no sewing machines required! You'll walk away with a deeper understanding of your machine's stitches and when and how to use them and new techniques for hemming and sewing-I mean serging—on a perfect neck band! By the end of the class, you'll have a finished t-shirt ready to wear.

\$16 kit fee. Pattern/basic instructions

Student supplies. Basic Sewing Supplies\*

Homework. Print pattern and cut out fabric.

All skill levels. Serger required

#### **3224** Twin River Bracelet.

#### **Amy Loh Kupser**

i-bead.com/i-stitch.com

#### SATURDAY, 11:00 AM-1:30 PM (PST)

This is a fun and playful use of Czech twins and glass pearls to make a delicate and flowing bracelet. Easy to size for any



wrist. Once you've learned the technique, keep going and make a beautiful necklace! These are easy to find beads in many different colors at your local crafting stores so you'll be able to make it an a variety of color combinations and utilize your stash. Most should finish in class. Choose from a rainbow of color combinations in class.

**\$30 kit fee.** Detailed instructions, 4mm glass pearls, two colors of Czech Twins, two colors of size 8/0 seed beads, size 11/0 seed beads, magnetic clasp, beading needle, 6lb. FireLine and beading mat

Student supplies. Reading glasses or maginifier if used at home, portable task light with power cord or rechargeable battery

All skill levels.

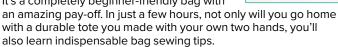
#### **3225** Learn to Sew: Waxed Canvas and Leather Portsmith Tote

#### Ellie Lum

Klum House

FRIDAY, 5:00-7:30 PM (PST) SUNDAY, 11:00 AM-1:30 PM (PST)

This tote was designed with YOU in mind. It's a completely beginner-friendly bag with



\$75 kit fee. Pre-cut waxed canvas (10-12 oz), pre-cut and hole punched leather (5-7 oz), leather reinforcement washers, metal double-cap rivets, metal D-ring, sew-in "I MADE THIS" label, Portsmith PDF pattern

Student supplies. Basic Sewing Supplies\*, hammer or mallet

All skill levels. Sewing machine required



3226 Learn to Sew: Woodland Waxed Canvas and Leather Dopp Kit

#### Ellie Lum

Klum House

THURSDAY, 5:00-7:30 PM (PST) SATURDAY, 11:00 AM-1:30 PM (PST)

This completely beginner-friendly pouch is such a satisfying make! Not only will you go

home with a durable pouch you made with your own two hands, you'll also learn indispensable bag sewing tips like how to work with bag zippers and how to attach leather with rivets the correct way!

\$60 kit fee. Pre-cut waxed canvas (10-12 oz), pre-cut natural canvas lining (10 oz), pre-cut and hole punched leather (5-7 oz), 12" brass YKK zipper, metal double-cap rivets, sew in "I MADE THIS" label, Woodland PDF pattern

Student supplies. Basic Sewing Supplies\*

All skill levels. Sewing machine required

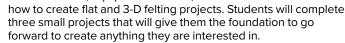
#### **3227** Beginning Needle Felting

#### Jennefer Marker

Compass Moon Creations

#### THURSDAY, 11:00 AM-1:30 PM (PST)

Come join me as we delve into the amazing world of needle felting! Students will learn all about wools, equipment needed, and



💿 \$25 kit fee. Wool, felting needles, wool felt, foam base, shape mold. Student supplies. Hard, flat surface to work on All skill levels.

#### **3228** Felting Wool Dryer Balls

#### Jennefer Marker

Compass Moon Creations

FRIDAY, 5:00-7:30 PM (PST) SATURDAY, 2:00-4:30 PM (PST)

Ditch those dryer sheets and fabric softener and switch over to amazing wool dryer balls.

But how are they made? We will teach you how simple (and budget friendly) it is to make these wonders. We will be doing a simple, basic overview of wool, as well as needle and wet felting, and students will complete three dryer balls. \*Please note that the very last step is completed after the class ends in your washer and dryer.

\$30 kit fee. Wool, felting foam, felting needles, accessories to complete project.

All skill levels.

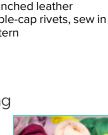






- fabric & paper scissors sewing needles
- thread
- pins/clips
- seam ripper
- seam gauge
- ruler/measuring tape · pencil & notepad

#### **Optional Extras**



#### **3229** Potted Succulents Needle Felting

Jennefer Marker

Compass Moon Creations

FRIDAY, 8:00-10:30 AM (PST)

Two of my favorite things: succulents and needle felting! Come join me as I teach how to create these super adorable mini

potted succulents using sheep's wool, that need no watering! We will learn all the techniques needed to do needle felting as a beginner, but any skill levels are welcome to attend.

🔰 \$30 kit fee. Wool, foam pad, felting needles, pattern. Student supplies. Small clay pot with opening less than 5 inches All skill levels.

#### **3230** Wool Felt: An Intro to Wet Felting Your Own Fabric

Jennefer Marker

Compass Moon Creations

THURSDAY, 5:00-7:30 PM (PST)

Ever wonder how that lovely wool felt is made? Come with us as we delve into the art of wet felting, and make some thick wool felt that is perfect for appliqués, bookmarks, tablet covers, and much more. Students will complete a piece of felt approximately 12 × 12 inches.

\$35 kit fee. Wool felt, tools and accessories to complete project.

Student supplies. Large towel, plastic spray bottle. Small pieces of lace, rick rack, little yarn or thread pieces, etc. are optional to add texture

Youth appropriate.

#### **3231** A-Door-Ables Sewing Room Banner

Debbie Torgerson Olive Us Girls, LLC

FRIDAY, 2:00-4:30 PM (PST)

This a-door-ables banner is perfect to display in any sewing room. The banner is 8" wide × 30" long. You will learn all about

raw edge appliqué, including the differences in fusible webs, and scissors. See different ways to display your finished banner. Learn about the different products to treat your fabric if you want to waterproof your banner.

💿 **\$20 kit fee.** Kit will include the pattern, background banner fabric, fabric for appliqués, fusible web, dowels and wire for hanging

Student supplies. Basic Sewing Supplies\*, iron & ironing board or pad, rotary cutter & mat

All skill levels. Sewing machine required



Andrea McColeman Olive Us Girls, LLC

SUNDAY, 11:00 AM-1:30 PM (PST)

Make this 10" tall × 11" wide simple tote from canvas fabric with vinyl or cork bottom and handles. The tote is lined with cotton

fabric and has a zipper pocket inside. Learn to sew with vinyl or cork, sew a welt zipper pocket, use decor bond, and guilt the outer tote. You will have so much fun sewing this simple tote you will want to make a bunch!

\$20 kit fee. Pattern, canvas for the body of the tote, vinyl or cork for the handles and bottom, cotton lining, batting, decor bond, and zipper

Student supplies. Basic Sewing Supplies\*, iron & ironing board or pad, rotary cutter & mat

All skill levels. Sewing machine required

#### **3233** Zip Code Pillow

Janet Casement Olive Us Girls, LLC

THURSDAY, 2:00-4:30 PM (PST)

SATURDAY, CANCELED

Make a personalized 12" × 20" zip code pillow cover. These pillows make great gifts

to remind your friends and loved ones of home. You will learn all about raw edge appliqué, including the differences in fusible webs, and scissors. Face your fear of sewing zippers with our easy zipper pillow closure method.

💿 \$20 kit fee. Pattern, fusible web, natural linen-look fabric for the background, black cotton fabric to personalize the pillow with your zip code, city and state, a zipper

Student supplies. Basic Sewing Supplies\*, iron & ironing board or pad, rotary cutter & mat

All skill levels. Sewing machine required

#### **3234** Suede Bottom Slippers

Sheila McKay

McKay Manor Musers

FRIDAY, 5:00-7:30 PM (PST) SUNDAY, 8:00-10:30 AM (PST)

Learn all the tips and tricks to make it easier to sew with soft cuddle (minky)

fabrics as you create a pair of snuggly slippers for you or a little one in your life. Made with only two pattern pieces so it is super simple and you make it exactly the size to fit your foot. Lots of colors, fabrics, and styles to choose from.

💿 \$15 kit fee. Full color pattern (sizes 5 to 11), Cuddle fabric for the top of the slipper and the trim, bonded cuddle suede for bottom. Kit and pattern also available in childrens sizes. Shipping not included.

Student supplies. Basic Sewing Supplies\*, long pins with big heads and/or Clover Clips

All skill levels. Sewing machine required





• fabric & paper scissors • sewing needles

thread

- pins/clips
- seam ripper
- ruler/measuring tape



seam gauge

pencil & notepad

#### **3235** Textured Edge Blanket

#### Sheila McKay

McKay Manor Musers

THURSDAY, 5:00-7:30 PM (PST)

Make a quick and easy baby blanket by creating your own soft piping and sewing it between layers of coordinating soft cuddle



fabric. Lots of fabrics and colors to choose from in the kits. It is the perfect size for a baby, or a trip in the carseat or stroller. You will also learn lots of tips and techniques to make it easier to sew with cuddle fabrics. And yes—you can also make this for your pet.

\$25 kit fee. Full color pattern with directions for six different blankets using Cuddle fabrics, fabric for the top, bottom, and trim. Shipping not included.

**Student supplies.** Basic Sewing Supplies\*, rotary cutter & mat, long pins with big heads and/or Clover Clips

Youth appropriate. Sewing machine required

#### **3236** Twisty Twirly Scarf

#### Sheila McKay

McKay Manor Musers

FRIDAY, 8:00-10:30 AM (PST)

Quick and easy elegant scarf—the secret is two yards of elastic sewn right down the length of the scarf. Sew the side seam, turn it right side out, and it automatically twirls itself.



• \$15 kit fee. Full-color pattern, fabric for the scarf, elastic. Shipping not included.

**Student supplies.** Basic Sewing Supplies\*, long pins with big heads and/or Clover Clips, long ruler, a marker.

All skill levels. Sewing machine required

#### **3237** Water Bottle and Phone Sling

#### Sheila McKay

thread

McKay Manor Musers

THURSDAY, 8:00-10:30 AM (PST) SATURDAY, 8:00-10:30 AM (PST)

Create a cool carrier for a water bottle and your phone. Additional pocket for things

like a credit card or drivers license. There is also a carabiner clip to connect your keys—great way to be prepared while getting exercise.

 \$20 kit fee. Full color pattern, all the fabrics, carabiner clip. Shipping not included.

**Student supplies.** Basic Sewing Supplies\*, rotary cutter & mat **Intermediate.** Sewing machine required

#### **3256** Kogin Sashiko Essentials

Shannon Leigh Roudhán & Jason Bowlsby Shannon and Jason

#### SATURDAY, 2:00-4:30 PM (PST)

In this class, we will learn the traditional hand stitched patterns of Kogin-zashi—a version of the sashiko running stitch that is worked



by counting threads or "bars" in fabric to create stunning Japanese motifs of repeating geometric patterns. Once you learn the skills for creating these motifs, you can apply them on a larger scale as fabric embellishments and enhancements. Embroidery enthusiasts will love adding this simple, yet stunning stitching technique to their repertoire.

\$35 kit fee. Sashiko adjustable ring thimble with plate, Kogin sashiko needle, spool Aurifil Aurifloss six strand embroidery floss, small spool of Aurifil 12 wt thread, two squares of fabric for practice (Devosa, Aida, Congress cloth or similar). Due to international mailing costs, kits can only be mailed to U.S. addresses. Canadian or other international students can contact us for a full list of products we recommend.

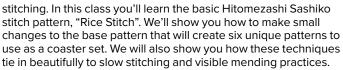
**Student supplies.** Basic Sewing Supplies\* **Youth appropriate.** 

#### **3257** Make-Along with S & J: Sashiko Sampler Coaster Set

Shannon Leigh Roudhán & Jason Bowlsby Shannon and Jason

#### FRIDAY, 2:00-4:30 PM (PST)

Sashiko, the Japanese hand stitching technique for patching and reinforcing fabric is the hot "new" trend in hand



**\$40 kit fee.** Two small spools Aurifil 12 wt thread (1 color), long-type sashiko needles, adjustable ring thimble with plate, white marking pen, small sheet of plastic mesh grid, sashiko fabric for coaster top, base fabric squares for coaster bottoms. Due to international mailing costs, kits can only be mailed to U.S. addresses. Canadian or other international students can contact us for a full list of products we recommend.

Student supplies. Basic Sewing Supplies\*

Homework. Watch video on drawing grids.

Youth appropriate.

ruler/measuring tapepencil & notepad



seam gauge



pins/clips

**Optional Extras** 

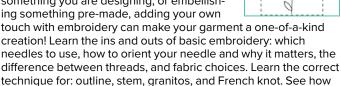
#### **3238** Beautiful Basic Embroidery

Vaune Pierce

Vaune

FRIDAY, 11:00 AM-1:30 PM (PST)

Whether incorporating embroidery into something you are designing, or embellishing something pre-made, adding your own



\$12 kit fee. Coton a Broder, linen, hand needles, design, notes Student supplies. Clover fine line water soluble marker, embroidery scissors, lighting and magnification as necessary

a simple stitch can transform, from subliminal to splendid!

Homework. Press and starch linen before class starts. All skill levels.

#### **3239** Frolicking Feet

Vaune Pierce

Vaune

THURSDAY, 8:00-10:30 AM (PST) SUNDAY, 8:00 AM-10:30 AM (PST)

So many sewing machine feet! They are full

of potential and the longer you have them, you learn new things that they can do. Learn how to use your feet to unleash the potential not only for your machine, but for your heirloom and construction techniques as well. Most of the families have the same feet available, so you can all learn how different feet can help you accomplish the task at hand and how to make it easier to get the desired results—there is more than one way to skin a cat!

All skill levels. Sewing machine required

#### **3240** Perfect Bound Buttonholes

Janet Prav

Islander Sewing Systems

FRIDAY, 11:00 AM-1:30 PM (PST) SUNDAY, 2:00-4:30 PM (PST)

Join Janet to learn professional sewing techniques. In this class she will teach

absolutely every tip that makes for a perfect bound buttonhole. You may have tried other methods only to be discouraged with wonky results. Janet's method is simple and foolproof and she's going to show you how to do it all without pins, no kidding! Bound buttonholes are often reserved for couture, but no longer. After you take this class you'll be excited to add these beautiful additions to much of your sewing.

\$5 kit fee. Pattern pieces, instructions

Student supplies. Basic Sewing Supplies\*, iron & ironing board or pad

Homework. Cut and interface pattern pieces from kit.

Intermediate. Sewing machine required

#### **3241** Sewing the Del Mar Dolman Jessica Rabbitt So Sew English Fabrics

THURSDAY, 11:00 AM-1:30 PM (PST) SATURDAY, 11:00 AM-1:30 PM (PST)

The Del Mar Dolman is a great sew for both confident beginners and more advanced

garment sewists. This basic dolman style tee can be sewn as a basic tee or you can choose to add a hood or different cowl options. We will walk you through each step of preparation for class and garment construction to help you become more confident in sewing with knit fabrics.

\$35 kit fee. Del Mar Dolman pattern, 3 yards of French Terry fabric Student supplies. Basic Sewing Supplies\*

Homework. Download, print, and assemble the PDF pattern. Cut out the pattern and fabric and arrive in class ready to sew! We will provide an extensive video tutorial as well as a private Facebook group where you can ask questions and receive one-on-one help.

Intermediate. Serger required

#### **3242** Beyond The Footlights

Mary Racheau

Sew Las Vegas

THURSDAY, 5:00-7:30 PM (PST) SATURDAY, 11:00 AM-1:30 PM (PST)

This lecture/demonstration is presented by Mary Ann Racheau, Las Vegas costume

and fashion designer and Master Sewing Educator. It follows the creation of a theatrical costume from the designer's concept, sketch and swatching, through the steps of creation to the finished costume as it appears on stage. Visual samples are featured from some of the world's greatest shows. Unforgettable videos are shared from the costume shops of some of the greatest Broadway productions.

Homework. Print and review handouts before class.

All skill levels.

#### **3243** Collectible Teddy Bear Making

Mary Racheau Sew Las Vegas

THURSDAY, 8:00-10:30 AM (PST)

SATURDAY, 8:00-10:30 AM (PST)

Experience the joy of creating your own, fully-jointed teddy bear while learning

to master a variety of essential teddy making skills. This class features a written guide with full instructions and patterns. The proper method of cutting and sewing will be demonstrated as well as inserting discs, washers, and cotter pins. Eye insertion and nose and mouth embroidery will be illustrated. Understand the proper stuffing method and how to beautifully finish all open seams. Create a loving teddy bear!

Homework. Print and review handouts before class. Intermediate.





- thread
- · pins/clips
- seam ripper seam gauge
- ruler/measuring tape
- pencil & notepad



Line Dancer

#### **3244** Draping for Fashion and the Theater

Mary Racheau Sew Las Vegas

FRIDAY, 11:00 AM-1:30 PM (PST) SUNDAY, 2:00-4:30 PM (PST)

Draping is the art of manipulating fabric directly on the dress form in 3D. It is the

most creative way for a designer to turn design ideas into reality. The student will be introduced to draping and pattern cutting tools, terms, and techniques. Videos will be used to demonstrate the draping of a basic bodice front and back as well as a skirt and sleeve. The proper way of taking measurements and transferring a sloper to a paper pattern will be demonstrated. Learn to create your own body form.

Homework. Print and review handouts before class.

Intermediate.

#### **3245** European Paper Stars

Marilyn Romatka

Taproot Folk Arts, LLC

THURSDAY, 2:00-4:30 PM (PST) SATURDAY, 2:00-4:30 PM (PST)

Delightfully easy and deceptively complex, these stars are popular in Europe, especially

at Christmas time to hang in windows with light coming through them. They are made of Drachenpapier, a special translucent paper fresh in from Germany. The class is geared for adults, but but the technique is easy enough for children. All materials are provided by the instructor for making 4-5 stars in a rainbow of colors. They can be viewed at www.taprootfolkarts.com.

\$15 kit fee. Imported translucent paper (enough to make 4-5 stars). glue stick, 8 page full color handout. Shipping not included.

Student supplies. Sharp scissors, straight edge, sharp pencil Youth appropriate.

3246 Class Canceled

3247 Class Canceled

3248 Class Canceled

**3249** Class Canceled

Class Canceled

Class Canceled

Class Canceled

Class Canceled

#### **3250** Serger Appliqué and Embroidery

Richard Tharp Baby Lock USA

THURSDAY, 2:00-4:30 PM (PST) SATURDAY, 5:00-7:30 PM (PST)

Learn how to create appliqués and embroidery on a serger to create a unique pillow cover.

Everything is supplied, you just have to show up and be ready to sew, serge, and have fun! Kits include all of the fabric, fleece, and decorative threads to create your masterpiece. This is a cover stitch class which will highlight the stitches on a Baby Lock 8-Thread or CoverStitch machine.

\$45 kit fee. Precut fabric, decorative thread, serger thread, fusible batting, instructional booklet. Shipping not included.

Student supplies. Basic Sewing Supplies\*, iron & ironing board or pad, rotary cutter & mat, clear curved serger foot

Intermediate. Serger required

#### **3251** Fearless Zippers

Katrina Walker

Katrina Walker / PFAFF

THURSDAY, 8:00-10:30 AM (PST) SATURDAY, 8:00-10:30 AM (PST)

Centered, lapped, invisible, and separating -Oh my! Zippers don't have to be scary. Learn

to sew a variety of zipper applications that look professional with confidence. You'll be patiently guided through sewing zippers step-bystep. Participants will create hands-on sewn samples to compliment a detailed reference book with written and photo illustrated instructions.

\$5 kit fee. Class notebook with photo illustrations and step-bystep instructions

Student supplies. Basic Sewing Supplies\*, small clear ruler for marking seam allowances, erasable pen or chalk for marking fabric

**Homework.** Prepare sample fabric and have a selection of zippers (standard, separating, and invisible) available.

All skill levels. Sewing machine required





- fabric & paper scissors sewing needles thread
  - pins/clips
- · seam ripper
- seam gauge
- ruler/measuring tape

#### **3252** More Sewing with Silk

Katrina Walker Katrina Walker / PFAFF

THURSDAY, 2:00-4:30 PM (PST) SATURDAY, 5:00-7:30 PM (PST)

You've loved Sewing with Silk but now you want more. This sequel to the popular

Sewing with Silk features more specialty silk fabrics to learn, and more beautiful techniques for seaming and finishing silk, especially sheers! Learn tricks, tips, and techniques for working with even the most challenging silk fabrics. This hands-on class will teach you the skills to sew silk with confidence.

\$30 kit fee. Detailed reference notebook with full instructions, all fabric samples and swatches needed

**Student supplies.** Basic Sewing Supplies\*, iron & ironing board or pad, glue stick

Homework. Students that wish to sew along in class should have their sewing machine threaded with quality thread and a fresh topstitch or microtex needle (80/12), and have an ironing station close by (travel iron and pad is fine).

All skill levels. Sewing machine required

#### **3253** Serge a Stunning Shrug

Katrina Walker

Katrina Walker / PFAFF

FRIDAY, 8:00-10:30 AM (PST) SUNDAY, 2:00-4:30 PM (PST)

Serge yourself up some quick and easy glamour with just one yard of pretty fabric!

This lovely poncho-style shrug is as simple to make as it is to wear. Learn how to tame tricky fabrics as you serge your way to success. You'll be amazed at just how much fun it is to make.

\$5 kit fee. Pattern/instructions for the poncho-style shrug

Student supplies. Iron & ironing board or pad, rotary cutter & mat, 1 cut yard of pretty fabric (soft, flowy choices are best such as silks or rayons), washaway stabilizer (for fabrics with open weave)

**Homework.** If fabric is very unstable, students may want to pretreat each 1 yard piece with spray starch or liquid stabilizer. Set up serger for a narrow 3 thread overlock, and be prepared to switch between the narrow overlock and rolled hem stitches.

All skill levels. Serger required



Katrina Walker Katrina Walker / PFAFF

FRIDAY, 5:00-7:30 PM (PST) SUNDAY, 8:00-10:30 AM (PST)

No serger? No problem! Learn how to easily and confidently sew knits of all kinds—from

ponte to tissue jersey. From seams to hems, you'll learn and practice tricks and techniques for sewing these wonderful but sometimes challenging fabrics using a standard sewing machine. Plus you'll create a sample-filled reference notebook with instructions to take home.

**\$5 kit fee.** Detailed reference notebook containing information and instructions for materials covered in class, cutting instructions for preparing fabric samples

**Student supplies.** Basic Sewing Supplies\*, fabric samples, notions

Homework. Thread machine with quality polyester thread and a fresh stretch or jersey (ballpoint) needle (80/12 is fine).

All skill levels. Sewing machine required

#### **3255** Anne's Adaptable Ensemble: The Pattern for Every Occasion

Anne Whalley Anne Whalley

FRIDAY, CANCELED SUNDAY, 11:00 AM-1:30 PM (PST)

This reversible pattern is perfect for a multitude of events—shopping, holidaying,

cruising, beach, barbecue... even the captain's table! You choose the fabric: stretch jersey, linen, brocade, chiffon, polyester satin, scuba, viscose. Sew it up in class or just watch how to make all the variations.

\$20 kit fee. PDF pattern, construction notes

Student supplies. Basic Sewing Supplies\*, iron & ironing board or pad, rotary cutter & mat, woven or stretch fabric (21/2 yds top or 3 1/2 yds for dress)

Homework. Print, cut and assemble PDF pattern. Pre-wash fabric.

Intermediate. Sewing machine required







thread

# Four Needle 355es

Four Needle classes are an immersive hands-on experience! Students will learn a comprehensive technique or skill by completing a project or detailed sample. Classes may require students have a sewing machine or serger, or they may focus on handwork, such as fitting, beading, handsewing, or another applied technique. Some classes may require homework before Expo to ensure students are ready for success. Please note the kit and supply list, and tune into class with all of your required tools ready to go! Registered attendees for each class will have access to class recordings for 30 days after Virtual Expo. We recommend registering for classes that require kits by February 4 to allow time for shipping.

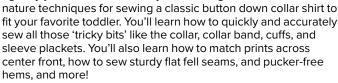


**4201** Get your Toddler Shirt Together

Leah Bovan A Way We Sew

WEDNESDAY, 8:00 AM-12:00 PM (PST)

You can sew a shirt in a few hours! We'll show you step by step, and we'll be sewing right by your side. Learn A Way We Sew sig-



\$25 kit fee. Pre-cut interfacing templates, fabric for collar, band, cuffs and front placket

Student supplies. Basic Sewing Supplies\*, Jalie Sewing Pattern 2111, iron & ironing board or pad, rotary cutter & mat

Homework. Purchase and download pattern, print out size F.

Intermediate. Sewing machine required

4202 Beyond the Basics in Free Motion Quilting

Jane Hauprich

Stitch By Stitch Custom Quilting

SUNDAY, 8:00 AM-12:00 PM (PST)

Don't let the name scare you! If you have beginner's experience with free motion quilting, then it is time to continue your free

motion journey and learn some more designs to make your quilt tops come to life. You will leave this class with more fun designs and ways to change up basic designs to give them more zing.

Student supplies. Basic Sewing Supplies\*, fabric sandwiches, free motion foot

Homework. Prepare fabric sandwiches and be ready to sew.

Intermediate. Sewing machine required

4203 Class Canceled

Class Canceled

If your class calls for **Basic Sewing Supplies**, you should be prepared with the following items:

- thread

- ruler/measuring tape

- **Optional Extras**

#### **4204** Feathers in Free Motion

#### Jane Hauprich

Stitch By Stitch Custom Quilting

#### WEDNESDAY, 8:00 AM-12:00 PM (PST)

Have you always wanted to learn how to free motion quilt feathers? Let me help you perfect your feathers and teach you many

varieties of feathers. You'll leave this class with many varieties of feathers to make your quilts shine in the future! I love quilting feathers, and can't wait to teach you how to make them work for you!

Student supplies. Basic Sewing Supplies\*, fabric sandwiches, free motion foot

Homework. Prepare fabric sandwiches and be ready to sew. Intermediate. Sewing machine required

#### **4205** Embellished Patchwork Denim Jeans

#### Cheryl Kuczek

Paradiso Designs

#### WEDNESDAY, 1:00-5:00 PM (PST)

Start with denim jeans (they may or may not have worn/holey areas), learn how to take out a factory side seam easily, then add

a colorful mix of patches along with fun stitchery to create one hottie "on trend" fashion looks today!

• \$32 kit fee. Embellished word patches (pinked), colorful patches (pinked), variated thread, variated embroidery thread, solid thread/embroidery, thread conditioner, patchwork denim booklet/instructions

**Student supplies.** Basic Sewing Supplies\*, rotary cutter & mat, variety of sewing needles in different sizes

Homework. Facebook Live to prep for class. Youth appropriate.

4206 Class Canceled

Class Canceled

#### **4208** All Buttoned Up

#### **Amy Loh Kupser**

i-bead.com/i-stitch.com

#### WEDNESDAY, 8:00 AM-12:00 PM (PST)

Celebrate the beauty of buttons! Explore the world of fabric appliqué used in a



\$48 kit fee. 2 batik fabrics, 926 Pellon Stabilizer, fusible web, 4mm Czech Glass Pearls or Crystals, accent beads, Dagger Beads, <sup>3</sup>/<sub>4</sub>" - 1" Czech Glass Button, size 11, size 8, size 6 seed beads, Sealah fabric adhesive, size 10 sharp bead embroidery needles, beading thread, bead mat, parchment paper

Student supplies. Basic Sewing Supplies\*, portable task light with extension cord or rechargeable battery, reading or magnifying glasses for close work if you use them at home, appliqué iron or regular iron

All skill levels.

#### **4209** Fun with Painters Tape and Appliqués

#### Sheila McKav

McKay Manor Musers

#### WEDNESDAY, 1:00-5:00 PM (PST)

Learn three techniques as you create a fun and easy baby blanket. 1) This blanket will be created with a fun cotton fabric on the

top and a soft cuddle fabric on the bottom with batting in-between the layers. You will stitch the layers together with designs created using painters tape as guides. 2) Add a soft little appliqué to the corner. 3) Learn a quick and easy binding method. Lots of kits to choose from with different colors and appliqués.

• \$30 kit fee. Full color pattern, fabric for the front and the back, binding, cuddle appliqué, 30" × 40" piece of batting. Shipping not included.

Student supplies. Basic Sewing Supplies\*, rotary cutter & mat, a roll of painter's tape (any size)

All skill levels. Sewing machine required



- fabric & paper scissors sewing needles
- seam ripper
- · ruler/measuring tape

#### **4210** Jelly Bean Pillow

#### Sheila McKay

McKay Manor Musers

#### SUNDAY, 1:00-5:00 PM (PST)

Learn to sew with soft Cuddle/minky fabrics as you create a whimsical jelly bean shaped pillow. There will be six different animal face kits to choose from: Husky, Panda, Dog, Cat, Fox, or Raccoon.

\$25 kit fee. All fabrics to make the pillow, full color pattern. Shipping not included.

Student supplies. Polyfill stuffing

Intermediate. Sewing machine required

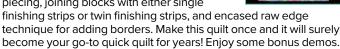
The Upscale Fence Rail: A Quick Quilt for Any Reason or Any Season

#### Marti Michell

From Marti Michell/Michell Marketing

#### SUNDAY, 8:00 AM-12:00 PM (PST)

In one "Layer-Cake Friendly" quick quilt you can learn and practice Quilt-As-You-Go piecing, joining blocks with either single



\$20 kit fee. #8314 MORE Machine Quilting in Sections (set of four booklets, one roll of Marti's Choice Fusible tape, a sample sheet of Shades Premium Soft-fuse). Includes shipping to continental U.S.

Student supplies. Basic Sewing Supplies\*, iron & ironing board or pad, rotary cutter & mat, fabrics for project

Homework. Collect materials.

All skill levels. Sewing machine required

#### **4222** Sew-Along with S&J: Reversible Improv Fabric Tote

Shannon Leigh Roudhán & Jason Bowlsby Shannon and Jason

#### WEDNESDAY, 1:00-5:00 PM (PST)

Let go of pre-made and pre-printed fabrics and start creating your own textiles. Starting with a handful of scrap fabric and



one simple shape we'll work outward to build a one-of-a-kind improv fabric panel that we'll transform into a one-of-a-kind reversible designer tote bag. Be the envy of everyone in the market! If you have a basic machine, random fabric from your stash, and thread, we will have you creating your own Improv FABric tote in no time.

Student supplies. Basic Sewing Supplies\*, iron & ironing board or pad, rotary cutter & mat, fabrics for project (see homework)

Homework. Pre-cut two tote handles from light canvas or midweight cotton (4" × 23" [10.2 × 58.4 cm]). Cut one lining piece from the fabric of your choice 15" × 34" [38.1 × 86.4 cm]). Gather scraps, fabric pieces, and/or fat quarters that make you happy!

Youth appropriate. Sewing machine required

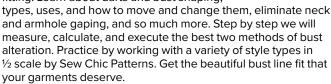
#### **4212** Adjustments for a Beautiful Bust

#### Laura Nash

Sew Chic Pattern Co

#### WEDNESDAY, 1:00-5:00 PM (PST)

This comprehensive class will provide you with a complete understanding of bust fitting. Learn about darts and bust shaping;



\$45 kit fee. Work book with instruction, ½ scale curved rulers, four ½ scale practice patterns, and extra pattern paper

**Student supplies.** Pencil, Scotch® Magic Tape™, C-Thu grid ruler, paper scissors

Homework. Bring your chest and bust measurements (while wearing a good supportive bra.)

All skill levels.





- seam ripper
- ruler/measuring tape pencil & notepad

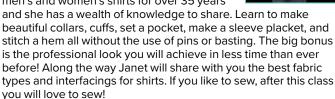
#### **4213** Better, Faster Shirt Making

#### Janet Pray

Islander Sewing Systems

WEDNESDAY, 8:00 AM-12:00 PM (PST) WEDNESDAY, 1:00-5:00 PM (PST)

Janet has been making and designing men's and women's shirts for over 35 years



\$12 kit fee. Downloadable pattern

Student supplies. Basic Sewing Supplies\*, iron & ironing board or pad Homework. Precut pattern pieces in fabric and add interfacing.

Intermediate. Sewing machine required

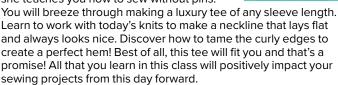
#### **4214** Easy Tee that Fits Me

#### Janet Pray

Islander Sewing Systems

#### SUNDAY, 8:00 AM-12:00 PM (PST)

This class provides education, fit, and fun all in one. Join sewing expert Janet Pray as she teaches you how to sew without pins.



\$19 kit fee. Pattern (sizes VS to 4X) and guide. Additional kits are also available that include a variety of solid or print fabrics, straight stay tape, and double sided tape (price varies according to fabric type)

Student supplies. Basic Sewing Supplies\*, iron & ironing board or pad, fabric and notions noted on pattern

Homework. Cut out the four piece pattern in advance.

Intermediate. Sewing machine required

#### **4215** Bow Loom Weaving

#### Marilyn Romatka

Taproot Folk Arts, LLC

#### WEDNESDAY, 8:00 AM-12:00 PM (PST)

The Bow Loom is an ancient technique using a simple, portable loom to make narrow, beaded bands. The technique



\$18 kit fee. Beads, beading pad, beading aid, all warp and weft, weaving shuttle, needle for hiding ends, end caps and clasp findings, 8 page handout with step-by-step directions. Shipping not included.

Student supplies. One 4-foot length of 0.25" dowel from your local hardware store, E-6000 glue

Youth appropriate.

#### **4216** Pine Needle Basketry

#### Marilyn Romatka

Taproot Folk Arts, LLC

#### SUNDAY, 8:00 AM-12:00 PM (PST)

Nothing feels better than making something out of nothing! Join us for a lesson in doing just that—from pine needles

to useful, hand-crafted vessel. Originating in many cultures, including the Native American cultures, this coiling technique can be used later with dozens of different materials. Soon you will be able to proudly say "I made it myself!"

\$24 kit fee. Carefully dried pine needles sufficient to finish the basket, beeswax, needle, all cotton, coiling gauge, bead for top. Shipping not included.

Student supplies. Basic Sewing Supplies\*, hot water, towel

Homework. Watch YouTube video (provided) that shows how to remove the 'caps' from the needles so they are ready at class.

Youth appropriate.

#### **4217** Viking Knitting: Trichinopoly on a Dowel

#### Marilyn Romatka

Taproot Folk Arts, LLC

#### WEDNESDAY, 1:00-5:00 PM (PST)

Also called "Viking Chain Netting", this jewelry technique is done with neither knitting needles nor a loom, but instead with

thin wire on a stick! Examples of these chains have been found in various archeological sites in Scandinavia dating back to the eighth century AD. The chain looks exquisite and complicated, but the process is simple and straightforward.

\$40 kit fee. All wire (many colors available), bending mandrel, 8 page full color handout, end caps, closure findings, reusable draw-plate. Shipping not included.

**Student supplies.** Wire snips, jewelry pliers, needle nose pliers Youth appropriate.





• fabric & paper scissors • sewing needles

thread

- seam ripper
- · ruler/measuring tape
- pencil & notepad





· pins/clips

seam gauge





#### **4219** Correcting Common Fit Challenges

#### Katrina Walker

Katrina Walker / PFAFF

#### WEDNESDAY, 1:00-5:00 PM (PST)

Collars choking you? Full bust? Sway back? Full tummy? These are just a few of the many challenges that we face when adjusting a



pattern for fit. In this class you will learn the Palmer/Pletsch method to identify and correct the most common fit challenges. Participants will learn to how to select the correct size, and the most effective order to adjust their pattern. Most importantly, they will practice making these common fit corrections hands-on using half-scale patterns.

\$7 kit fee. Detailed class notebook that has step-by-step instructions for understanding the fit process and how to perform the fit alterations in the class, practice bodice pattern pieces, and class prep instructions

Student supplies. Paper scissors, a clear ruler (12" length is fine). erasable pen or pencil, straight pins, clear tape (Scotch®), pinnable worksurface (foamcore board covered in gridded paper works well)

Homework. Download and print class notebook, as well as the practice bodice pattern pieces. Prepare worksurface (see instructions in kit).

All skill levels.

#### **4220** Coverstitch Workshop

#### Gail Yellen

Gail Patrice Design

#### WEDNESDAY, 8:00 AM-12:00 PM (PST) WEDNESDAY, 1:00 - 5:00 PM (PST)

The cover stitch isn't just for hemming. You'll insert a zipper, create an amazing



flat fell seam, finish an unbound neckline, and finish stitching "in the round" without losing one single stitch. When you stitch over side seams, is your cover stitching wonky and are the stitches microscopic? You'll learn an easy solution for a perfect "over the hump" cover stitch. I'll show you how to use your fabric guide for a perfect hem. Thread up and let's coverstitch!

\$32 kit fee. All fabrics fully prepared for each technique, downloadable handout

Student supplies. Basic Sewing Supplies\*

Homework. Download and print the class handout.

All skill levels. Serger (coverstitch capable) required

#### **4221** Serger Essentials: Master the Basics & Beyond

#### Gail Yellen

Gail Patrice Design

#### SUNDAY, 1:00-5:00 PM (PST)

Whether you're a novice or an experienced serger owner, this comprehensive,

hands-on overlock workshop is great for learning and perfecting all of your serger's stitches. Challenged

by curves and corners? You'll be a pro in no time. What makes the edge of a rolled hem roll? How do you prevent stretching the seam on your knit garments? Is differential feed a mystery? Not anymore! Learn how to fine tune and customize serger stitches for utility and decorative techniques.

\$29 kit fee. All fabrics for each technique, elastic, ribbing, wire, downloadable handout

Student supplies. Basic Sewing Supplies\*

Homework. Download and print the class handout.

All skill levels. Serger required



SERGER ESSENTIALS

If your class calls for **Basic Sewing Supplies**, you should be prepared with the following items:

- seam ripper
- ruler/measuring tape

#### **Optional Extras**



## Daily Door Prize Drawing WEDNESDAY-SUNDAY, 12:00 PM (PST)

Drawings is available on page 4 of the catalog.

Join us on the Free Stage each day of Virtual Expo as we select a lucky winner. Thank you to Quality Sewing & Vacuum, Oliso and respective manufacturers. More information on the Door Prize

How To Sew Art... Simple, Fun and Amazing!

#### **Tammie Bowser**

Mosaic Quilt Studio

#### SATURDAY, 10:00-10:45 AM (PST)

Learn to transform ordinary fabric strips into unbelievably beautiful photographic memory quilts! The quilts look difficult to make, but it's easy...even if you are a beginner. Each quilt takes a few hours to make and you'll learn techniques that'll guarantee your success. Seen on "Quilting Arts TV" (season 1500, 1600), and The Best of Sewing With Nancy on PBS/Create TV. Quilt National winner and Tammie's quilts were purchased by the Shelbourn Museum and International Quilt Museum.

#### **Embroidery Plus**

#### Bobbi Bullard

Bullard Designs

#### WEDNESDAY, 2:00-2:45 PM (PST)

Increase the impact of your machine embroidery by using unique backgrounds. Varied pattern and color combinations create complex and spectacular projects complementing your embroidery. Explore how pattern affects mood, how to employ color theory, balancing background and embroidery, and the importance of design arrangement. While looking at options, you will learn tips for making machine embroidery easier and how to accomplish perfect design placement.

• Fact or Fiction? The Truth About Knit Apparel Fabrics - Cancelled



#### What do I do with Australian Aboriginal Fabric?

#### Nancy Cerna

NotJustQuiltZ, LLC

#### FRIDAY, 11:00-11:45 AM (PST)

The most common comment about Australian Aboriginal fabric is, "What do I do with it?" Nancy will highlight the many ways you can use Aboriginal fabrics with examples of completed quilts, handbags, and home décor. She will also show the audience the symbols used in the Aboriginal designs and what they mean. So leave your questions about using Australian Aboriginal fabrics at the door and be educated on the use and meanings of these fabrics.

## Young at Heart: Pattern Adjustments for Women Over 50

#### Jessica Cramer

Chambray Blues Sewing

#### WEDNESDAY, 11:00-11:45 AM (PST)

In this class, we will discuss fitting problems for women over 50. Our bodies change as we get older and out sewing strategy has to change. Fitting may take a little more time, but once you learn what your needs are you will be successful in getting clothes to fit your new shape. The class will include information on round shoulder adjustment, sway back adjustment, full tummy adjustment, shortening a bodice, and full bicep adjustment.

#### Creative Hemlines for Distinctive Garments

Fit for Art Patterns

#### FRIDAY, 9:00-9:45 AM (PST)

The hems used in any given garment can keep it basic or elevate it to something special. As the designer, you make the call. Often the hem is rushed along to finish a garment guickly. Take some time to consider easy hemline changes to perk up the hemlines on beloved DIY garment styles. This exploration will offer inspiring options for pants, jackets, dresses, shirts and knit tops. The creative options for hems and cuffs are endless.

#### Curating a Handmade Wardrobe

#### Rae Cumbie

Fit for Art Patterns

#### THURSDAY, 11:00-11:45 AM (PST)

Create a modern wardrobe for all seasons and occasions with a few tried and true patterns! This trunk show of possibilities shows that a little imagination leads to an entire wardrobe of great fitting styles. Learn how to plan for and sew a wardrobe of comfortable core jackets, coats, dresses, pants, and knit tops that fit your body, personal priorities, and your lifestyle.

#### Fashion Forward Quilted Jackets

#### Rae Cumbie

Fit for Art Patterns

#### WEDNESDAY, 12:00-12:45 PM (PST)

Jackets made from quilts or stitched together with quilting techniques are both cozy and fashionable. Learn how to make quilted garments that look great and fit neatly. Consider what materials are needed and enjoy a trunk show that demonstrates the best battings, lining options, reversible construction, whole cloth, and pieced sectioning. Be inspired to create a fun quilted masterpiece to clothe your body in style.

#### Notable Knits: Pieced and Embellished

#### Rae Cumbie

Fit for Art Patterns

#### SUNDAY, 2:00-2:45 PM (PST)

Knit fabrics are everywhere and knits are even more fun when you learn about the piecing and embellishment techniques that take them from basic to artistic. Enjoy a trunk show of piecing and embellishing techniques that move knits from flat to fabulously multi-dimensional. Watch some of these techniques come alive inspiring you to create masterpieces of your own.

#### Openings and Closings

#### Rae Cumbie

Fit for Art Patterns

#### FRIDAY, 12:00-12:45 PM (PST)

Getting dressed is so automatic that we take for granted the ease of buttoning or zipping up our favorite clothes. It is essential to include appropriate openings and closings into your DIY garments, and they need to be supported to insure a long and happy life. During this class we will take a look at a variety of zipper options, buttons, and buttonholes and other hardware to ensure your clothes work well.

#### Sew Garments that Scratch Your Creative Itch

#### Rae Cumbie

Fit for Art Patterns

#### SATURDAY, 5:00-5:45 PM (PST)

What interesting elements do you want to design into your DIY garments? Is there a precious scrap or fabric chunk that is calling you to action or an embellishment technique that has captured your imagination? Spend some time planning for successful creative garments that will suit your personality and your personal curves. Look at sketching, sourcing, sample making, and pattern repetition to inspire your creative sewing practices.

#### Mastering Bag Hardware

#### Pam Damour

The Decorating Diva

#### SATURDAY, 12:00-12:45 PM (PST)

The difference between custom-made and handmade is in the hardware when it comes to bags. Join Pam as she shows you how to install metal feet, make adjustable straps, insert wallet frames, apply rivets, and more in this fun and informative lecture. It's time to kick it up a notch with great looking bags!

#### Super Serger Techniques

#### Pam Damour

The Decorating Diva

#### SUNDAY, 1:00-1:45 PM (PST)

Expand your serger knowledge with this lecture/demo on how to create a variety of specialty techniques on your serger. Author of the book, Power Serge, Pam will share some of her favorite finishes, while answering your questions and concerns about sergers.

#### Learn to Draw with Thread

#### Melissa Galbraith

**MCreativeJ** 

#### SATURDAY, 11:00-11:45 AM (PST)

Have you ever wanted to try embroidery but aren't sure where to start? In this beginning embroidery, you will learn classic and experimental hand sewing techniques to create drawings in thread. We will learn how to successfully sew several different embroidery stitches that will create unique surfaces, lines, and textures. The class will begin with introductions and check-in about everyone's skill level. We will start at the very beginning with how to select appropriate fabric for embroidery.

#### The Singer Featherweight Renaissance

#### **Darlene Girton**

Featherweight Doctor

#### FRIDAY, 5:00-5:45 PM (PST)

This lecture will detail the illustrious history to the Singer Featherweight, from the first machines that ran off the assembly line in 1933 to the final lot in 1969. Darlene will cover the differences between the models and why they still have a large and happy following.

#### Sewing Room Ergonomics

#### Lois Hallock

Clearview Designs

#### THURSDAY, 9:00-9:45 AM (PST)

Sewing, quilting, and crafting with poor ergonomics can cause pain that leads to injury or at the very least sap your energy, leading to less joy. Learn how to improve your ergonomics by adjusting your workstation and adding the tools needed to improve your productivity and enjoyment. Learn what to look for to choose good furniture and lighting. See the latest tools for improving your ergonomics.

#### How Should I Quilt This?

#### Jane Hauprich

Stitch By Stitch Custom Quilting

#### THURSDAY, 1:00-1:45 PM (PST)

Whether quilting on a longarm or a domestic machine, we all struggle with the same thing: How do we decide how to quilt our quilts? Let's get those quilt tops quilted! Come and hear the tips and tricks to help you in this process. This is a fun lecture that is full of great quilts to see! As time allows, you will spend the last part of the class going over possibilities in quilting your quilts!

## Grid Magic: How to Use Your Cutting Board as a Fitting Tool

#### **Lorraine Henry**

Lorraine Henry /Two Easy Tape Company/Conselle

#### WEDNESDAY, 1:00-1:45 PM (PST)

The grid on your cutting board or that folding cardboard grid that has been stored in your closet will give you insights into fitting your skirts, pants, and even bodices that you have not experienced before. Never have an uneven hem again! This class will expand your understanding of where changes need to be made and give you some "ah-ha" moments that will make you want to make a new garment immediately!

#### Sewing with Sustainability

#### Erica Jacobs

DoberPup, LLC

#### SUNDAY, 10:00-10:45 AM (PST)

What does sustainability mean to you? This class will discuss practices of sustainability which the average seamer can leverage. Topics such as sourcing truly sustainable supplies, coping mechanisms when your UFOs are piling up, and most importantly how sewing provides opportunities to high-risk populations in developing or underdeveloped economies.

## Fashion Parade of Design and Technique in Garments

#### Susan Lazear

Cochenille Design Studio Software and Design Aids

#### SUNDAY, 12:00-12:45 PM (PST)

Susan Lazear and Cochenille Design Studio present a virtual fashion show of recent fashion garments created by herself and others using Garment Designer pattern making software. Susan will discuss the design concept, pattern development process, creative sewing techniques, and other details of many of these projects. Whether you use commercial patterns or want to explore pattern software, you will enjoy seeing the process of concept to finished garment.

#### Pattern Making Software: Is it for you?

#### Susan Lazear

Cochenille Design Studio Software and Design Aids

#### THURSDAY, 12:00-12:45 PM (PST)

Is it time to take the leap? In this informative talk, learn how a pattern making program can provide you with a tool for fit and/ or creativity. How does it work? How do you print the pattern? Can it work with your existing pattern collection? Are you able to create patterns for multiple sizes and people? These and other questions will be answered.



#### Spiral Patchwork

#### Linda McGehee

Ghee's

#### FRIDAY, 10:00-10:45 AM (PST)

Create wonderful wearables, wall hangings, table runners, and accessories with an artistic approach with spiral patchwork. Simply sew strips of fabric together, fold and sew into a tube. When the tube is opened, the design is repeated with no waste. Add new angles by shifting a ruler. Serge to create the illusion of corded piping. Use two fabrics or 30! What looks so involved is quite simple. Add couching and decorative threadwork for more detail. Bring your sense of adventure.

#### Marti's Stash-Buster Hit Parade of Quilts

#### Marti Michell

From Marti Michell/Michell Marketing

#### FRIDAY, 2:00-2:45 PM (PST)

Let Marti's scrap quilt trunk show inspire your next projects. Scrap quilts consume fabric without sacrificing flair and style! Learn how picking a theme fabric keeps scrap quilts under control. Get tips on "stack, cut, and rotate" techniques that make cutting and piecing more efficient and fun. Review favorite Kaleidoscope, Log Cabin, and Nine Patch quilts. See a few of Marti's Machine Quilting in Sections tricks and pay yourself to machine quilt. Bonus: top 10 reasons you need more fabric.

#### **Embroidery Stabilizer Tips & Tricks**

#### Floriani Educator

Quality Sewing & Vacuum

FRIDAY, 4:00-4:45 PM (PST) SUNDAY, 11:00-11:45 AM (PST)

To get great embroidery results every time, you must begin with proper stabilization. This class will offer information on what type and how much stabilizer should be used for each type of fabric or project. Learn the tips and tricks used by the professionals and change the way you embroider forever!

#### Hooping Solutions for Machine Embroidery

#### Ashlev Jones, DIME

Quality Sewing & Vacuum

THURSDAY, 4:00-4:45 PM (PST) SATURDAY, 3:00-3:45 PM (PST)

Knowing the best way to hoop for each project can be challenging. Do you ever fight with your embroidery hoop when hooping difficult materials? This is the class for you. Learn how to hoop all different types of materials with ease for any machine embroidery project.

#### Innovative Tools for Quilting Designed by Alex Anderson

#### **Quilters Select Educator**

Quality Sewing & Vacuum

WEDNESDAY, 9:00-9:45 AM (PST) FRIDAY, 3:00-3:45 PM (PST)

Ready to make your quilting even easier? The right tools will set you up for success! Alex Anderson has designed a line of tools to make your quilting more efficient, accurate and ergonomic. Just a few tools can make anyone's quilting hobby more enjoyable!

#### Rulerwork Tips for Any Machine

#### **Sew Steady Educator**

Quality Sewing & Vacuum

WEDNESDAY, 3:00-3:45 PM (PST) SATURDAY, 4:00-4:45 PM (PST)

Finish your quilts with beautiful quilting on your home machine. Learn tips and techniques for quilting with a Ruler Foot and Quilting Templates. See how rulerwork quilting can be done on any machine.

#### Tips on Buying a New Sewing, Quilting or Embroidery Machine

#### Carmen LaPonte

Quality Sewing & Vacuum

THURSDAY, 3:00-3:45 PM (PST) SUNDAY, 9:00-9:45 AM (PST)

There are so many new sewing, quilting and embroidery machines on the market today. Where do you start when you know you want a new machine, but aren't sure what you want the machine to do? Join Carmen LaPonte from Quality Sewing Centers as she shares tips on what to look for in a new machine and how to decide if the machine is right for you. You'll also learn about the many new features on sewing machines today and how they can make your sewing easier and more fun.

#### Eat Cookies Clothes - Cancelled

#### Sew and Quilt for the Holidays with the Stitch it! Sisters

#### Deanna Springer and Dana Casey

Nancy Zieman Productions, LLC

THURSDAY, 5:00-5:45 PM (PST)

Join Deanna and Dana for a fun sewing adventure and find guick and easy projects to sew and quilt for the holidays. Complete projects in an evening or two of sewing with fabrics from your stash or with convenient precuts! See step-by-step project samples including table runners, napkins, home decor, gifts, and baking accessories—all made with their easiest ever sewing techniques, time-saving tools, and classic tips by Nancy Zieman. Plus behind the scenes stories of growing up together.



#### Notions for Fashion

Joe Vecchiarelli

French European, Inc

#### SATURDAY, 9:00-9:45 AM (PST)

We all love to collect nifty little tools and notions. Watch as Joe demonstrates how to use those tools to make sewing easier! From the fashion ruler collection to the simplest buttonhole maker, there are plenty of tools to help you sew faster and have more fun.

#### Make Your Fabric Work!

Katrina Walker

Katrina Walker / PFAFF

FRIDAY, 1:00-1:45 PM (PST)

Save precious time and money! Many sewing projects fail before the first cut is made simply because the fabric and pattern are incompatible. Learn how to interpret pattern shapes and identify the fabrics that will work best. Understand the fabric ease/drape relationship. And best of all, learn how to perform simple tests to confirm that you have a fabric/pattern match made in heaven.

#### All-Season Wardrobe Recipe: Five Base Pieces plus Frosting on Top!

**Anne Whalley** 

Anne Whalley

THURSDAY, 10:00-10:45 AM (PST)

Learn Anne Whalley's simple methods for creating your wardrobe using five base pieces. Anne will demonstrate with her wardrobe to show you how to put great outfits together and give you the confidence to do it yourself, no matter what your size or age. You will use this knowledge to bring order and excitement to dressing for each and every day and occasion.

## How to Transform Your Wardrobe Orphans into Your Go-To Outfits!

**Anne Whalley** 

Anne Whalley

THURSDAY, 2:00-2:45 PM (PST)

Wardrobe orphans are garments that take up space and yet don't get worn and you can't move them onto a new home. This adoption process will show you how to bring them back into your family and have fun with them on various occasions.



Kids Can Sew Showcase

Washington State 4-H & Pacific Northwest youth sewists

SATURDAY, 1:00-1:45 PM (PST)

The kids are back and still sewing strong! Many of them started sewing at only 5 years old! And these kids aren't afraid to try any pattern—casual wear, formal wear, cosplay, quilts, home decor, doll wear, and more. Enjoy watching them show off their amazing sewing creations in this fun show. If time permits, there will be a Q & A about teaching kids to sew at the end of the show.

## Virtual Vendor Floor

Virtual Expo vendors will share new sewing products and services, offer limited Virtual Expo-only specials and savings, and more! You'll love all of the amazing products our vendors have found just for you. Each vendor will have two one-hour sessions you can visit to explore, shop, and ask questions. All Vendor sessions are available to all registered attendees; sessions will be recorded and available for 30 days after Virtual Expo.



#### Artisan Space

www.ArtisanSpaceOnline.com

SUNDAY, 10:00 - 11:00 AM (PST) SUNDAY 11:00 AM-12:00PM (PST)

Aurifil Threads for machine and hand sewing, Silk threads for hand embroidery, Needlepoint threads, Sashiko notions, Daylight Lamps, Reliable Irons & Steamers

Appliqué; Embroidery; Needlework; Notions & Tools; Other:Daylight Lamps & Magnifiers; Other: Reliable Irons & Steamers: Threads

#### Bella Rose Quilts

bellarosequilts.com

WEDNESDAY, 4:00-5:00 PM (PST) THURSDAY, 5:00-6:00 PM (PST)

Quilt kits, quilt fabrics, notions, patterns, Bella Rose Quilts exclusive patterns.

Appliqué; Classes; Fabric, Quilt; Instruction or Tutorials; Notions & Tools; Patterns; Quilts/Quilt Designs; Threads

#### **BERNINA** of Renton

□ berninaofrenton.com

WEDNESDAY, 10:00 - 11:00 AM (PST) SATURDAY, 10:00-11:00 AM (PST)

We offer the complete line of BERNINA sewing, quilting, and embroidery machines. Including the long arm machines and multi-needle embroidery. BERNINA trained certified technicians, complete parts and accessory departments. We have free lessons for all current models of BERNINA sewing and serging machines.

Apparel & Garment Sewing; Embroidery; Home Decor Sewing; Machine Repair & Maintenance; Machines & Equipment; Non-Apparel Sewing; Sewing Furniture and/or Organization; Software; Threads

#### Billie's Designer Fabrics

billiesdesignerfabrics.com

THURSDAY, 1:00-2:00 PM (PST) SATURDAY, 11:00 AM-12:00 PM (PST)

We have unique quality garment fabrics we have personally selected to meet Billie's Designer Fabrics standards. Most of our fabrics come from deadstock, ends from clothing designers, which makes for fun original garment creations for our customers. Choose from Wool, Silk, Linen, Cottons, Polyesters, Lycras, Denium, Rayon, Ponte, Faux Leather, Tencel, Chiffon, Lace, ITY Knit, Liverpool, Scuba, Active Wear, Sweater Knits, Shirtings, Twills, and more! Plus, we carry 60" wide Fusible Tricot Knit Interfacing in white and black!

Fabric, Apparel & Garment; Fabric, Garment; Wool; Other: Tricot Knit Fusible Interfacing

#### Chalk Couture

www.chalkcouture.com

WEDNESDAY, 9:00-10:00 AM (PST) THURSDAY, 9:00-10:00 AM (PST)

Chalk Couture is a revolutionary DIY and home decor company that uses re-useable silk screen transfers, Chalkology Paste and Chalkology Inks to create high end looking decor and projects in just a matter of minutes. Chalk Couture transfers can be used on almost every surface—chalkboard, wood, painted surfaces, fabric, clothing, canvas, glass, mirror... the possibilities are endless! No matter your skill level, no matter the surface. Chalk Couture can have you creating your own masterpiece like a pro and we will show you how.

Expo Specials: Fiber Arts: Other: Reusable silk screen transfers for textiles and almost any surface; Unique Materials

#### Chambray Blues Sewing

chambraybluessewing.com

WEDNESDAY, 9:00-10:00 AM (PST) THURSDAY, 1:00-2:00 PM (PST)

We sell Chambray Blues Sewing Patterns, apparel fabric including lace, novelty fabrics, French Terry, organic, ponte knit, denim, satin, chambray.

Apparel & Garment Fabric; Apparel & Garment Patterns; Apparel & Garment Sewing; Classes; Fabric, Garment; Instruction or Tutorials; Patterns

#### Cochenille Design Studio Software and Design Aids

www.cochenille.com

FRIDAY, 5:00-6:00 PM (PST) 0 SUNDAY, 9:00-10:00 AM (PST)


Cochenille produces software, design, and sewing aids for the textile arts. Garment Designer is a pattern making software program for Macintosh or Windows computers which allows for custom measurements and creative use. It is simple to learn and use. Cochenille also carries various design aids such as the Hurth Ruler from Germany and specialized sewing and pattern tools. Informational and instruction videos for pattern making, sewing, and design are also available.

Apparel & Garment Patterns; Apparel & Garment Sewing; Classes; Fiber Arts; Instruction or Tutorials; Knitting/ Crochet/Yarn; Notions & Tools; Patterns; Software











#### Compass Moon Creations

compassmooncreations.etsy.com

WEDNESDAY, 3:00-4:00 PM (PST) SATURDAY, 9:00-10:00 AM (PST)

Beautiful handspun and hand-dyed yarn. Batts for appliqués, spinning, and felting. Wool, fiber locks, firestar. Needle felting supplies. Stitch markers, zipper pulls and charms. Textile-, sewing-, and quilting-themed earrings, keychains, and stickers. Hand-dyed wool felt. Wool dryer balls.

Appliqué; Embellishments; Embroidery; Fabric, Other; Fiber Arts; Knitting/Crochet/Yarn; Needlework; Notions & Tools; Unique Materials; Wool

#### CraftOptics

www.craftoptics.com

WEDNESDAY, 2:00-3:00 PM (PST) FRIDAY, 2:00-3:00 PM (PST)

CraftOptics Magnifying Eyeglasses and DreamBeam Light. Lightweight titanium eyeglass frames with your vision correction installed. High resolution binocular magnifiers double image size allowing you to create while maintaining a comfortable posture to eliminate eye, back and neck strain from hunching over. Powerful, rechargeable DreamBeam Light lights up anything you can see while eliminating frustrating shadows.

Machines & Equipment; Notions & Tools; Other: Magnification & Lighting

#### **Cutting Line Designs**

www.cuttinglinedesigns.com

WEDNESDAY, 10:00-11:00 AM (PST)
SATURDAY, 12:00-1:00 PM (PST)

Cutting Line Design Patterns. Stitch though waist elastic. Designer fabrics from Italy, England, and Japan. Interfacing from Europe and Japan. Hard to find sewing notions.

Apparel & Garment Fabric; Apparel & Garment Patterns; Apparel & Garment Sewing; Classes; Expo Specials; Fabric, Garment; Instruction or Tutorials; Notions & Tools; Other: Designer Interfacing from Europe and Japan; Patterns; Threads; Wool

## Dana Marie Design Co. and The Sewing Place

thesewingplace.com

THURSDAY, 10:00-11:00 AM (PST) FRIDAY, 10:00-11:00 AM (PST)

Fashion Patterns, Fabrics, Notions, Interfacing, Ambiance Bemberg Lining, Petersham Ribbon, Dana Marie Design, Saf-T-Pockets.

Apparel & Garment Fabric; Apparel & Garment Patterns; Apparel & Garment Sewing; Bemberg Lining; Embellishments; Expo Specials; Fabric, Garment; Fabric, Other; Fabric, Quilt; Fiber Arts; Notions & Tools; Other: Interfacing; Patterns; Petersham Ribbon; Ribbons& Trims; Threads; Unique Materials

#### The Decorating Diva

www.pamdamour.com

THURSDAY, 12:00-1:00 PM (PST) FRIDAY, 12:00-1:00 PM (PST)

Books, patterns, bag making supplies, home dec sewing supplies, zippers, bag hardware, stabilizers, elastic, templates, kits.

Bags; Classes; Embellishments; Expo Specials; Home Decor Sewing; Instruction or Tutorials; Machines & Equipment; Non-Apparel Sewing; Notions & Tools; Patterns; Publications & Media

#### **DittoForm**

dittoform.com

FRIDAY, 1:00-2:00 PM (PST) SATURDAY, 12:00-1:00 PM (PST)

A DittoForm is a custom dress form. It starts with a digital body scan generating a three-dimensional virtual image that is used to carve a physical figure. It is a life-size model of a real person. Combining advanced technology and traditional craft, a DittoForm captures the non-standard and asymmetrical features that make a person unique. People are not standard. Why should dress forms be? We start with you to make a copy, a ditto, of you.

Apparel & Garment Sewing; Cosplay; Notions & Tools; Unique Materials

#### Esther's Fabrics

www.esthersfabrics.com

THURSDAY, 9:00-10:00 AM (PST) FRIDAY, 9:00-10:00 AM (PST)

We carry a wide range of apparel fabrics and patterns Jalie, Tina Givens, Grainline, Deer and Doe, Made by Rae, Cashermette, Sew House Seven, Closet Core, Decades of Style, Liesl & Co, Merchant and Mills, Klum House and more. We also have a great selection of quilting cottons including collections from Kaffe Fasset, Anna Maria Horner, Tilda, Figo Fabrics, Paintrbrush Studios among many many others. We carry linens, organic apparel and quilting fabrics, rayons, wools and waxed canvases. Browse our website and call the shop or email us if you have any questions.

Apparel & Garment Fabric; Apparel & Garment Patterns; Appliqué; Bags; Batting & Stuffing; Buttons; Classes; Embroidery; Expo Specials; Fabric, Garment; Fabric, Other; Fabric, Quilt; Fiber Arts; Instruction or Tutorials; Needlework; Non-Apparel Sewing; Notions & Tools; Patterns; Ribbons& Trims; Threads; Unique Materials; Vintage; Wool

#### Feather Your Nest Quilt Store

😾 featheryournestquiltstore.com

FRIDAY, 5:00-6:00 PM (PST) SUNDAY, 12:00-1:00 PM (PST)

Paintbrush Studio Painters Palette Solids (full collection). Timeless Treasures Fabric. Laura Heine Collage Patterns & Kits (Certified Trainer). StudioE Fabric. In The Beginning Fabric.

Appliqué; Batting & Stuffing; Expo Specials; Fabric, Quilt; Notions & Tools; Quilts/Quilt Designs

#### Featherweight Doctor

www.featherweightdoctor.com

WEDNESDAY, 1:00-2:00 PM (PST) FRIDAY, 3:00-4:00 PM (PST)

Featherweight Doctor is a full online Singer Featherweight dealer and service repair shop. We focus on education and online classes specifically on maintenance, service intervals, and everyday, use. Our website carries all bit, pieces and parts for these infamous vintage stitchers.

Machine Repair & Maintenance; Machines & Equipment

#### Fit for Art Patterns

#### fitforartpatterns.com

THURSDAY, 5:00-6:00 PM (PST) SATURDAY, 3:00-4:00 PM (PST)

Fit for Art Patterns complete line of sewing patterns for women's apparel and related booklets; interfacing for garment sewing; pattern work tools; kits for basic garment mock-ups.

Apparel & Garment Patterns; Classes; Fabric, Garment; Instruction or Tutorials: Notions & Tools

#### **FitNice**

www.fitnicesystem.com

WEDNESDAY, 11:00 AM - 12:00 PM (PST) THURSDAY, 11:00 AM - 12:00 PM (PST)

Master Top Pattern. Master Pants Pattern. Design It Yourself Workbook. Simple Sewlutions eBook. Top It Off eBook. Zoom Classes. Pattern Ease. French Fuse.

Apparel & Garment Patterns; Classes; Instruction or Tutorials; Notions & Tools; Publications & Media

#### French European, Inc.

😾 frencheuropeaninc.com

FRIDAY, 4:00-5:00 PM (PST) SATURDAY, 12:00-1:00 PM (PST)

Sewing notions and body forms.

Notions & Tools; Other: Dress forms

#### From Marti Michell and Michell Marketing

www.frommarti.com

THURSDAY, 3:00-4:00 PM (PST) SATURDAY, 1:00 - 2:00 PM (PST)

From Marti Michell acrylic templates and rulers for rotary cutting quilts. Books and Patterns for quilts, quilting and quilted projects. Fusible batting tape and Shades Soft Fuse.

Classes; Expo Specials; Instruction or Tutorials; Notions & Tools; Other: Tools and rulers for rotary cutting quilts. Quilting books and Machine quilting in Sections.; Patterns; Quilts/Quilt Designs

#### Indonesian Batiks

indobatiks.com

THURSDAY, 11:00 AM - 12:00 PM (PST) FRIDAY, 11:00 AM-12:00 PM (PST)

We will be selling: Batik fabrics, Cotton, Rayon, and Knit. Patterns for clothing, quilts, accessories. Buttons & finished quilts.

Apparel & Garment Fabric; Apparel & Garment Patterns; Bags; Buttons; Expo Specials; Fabric, Garment; Fabric, Quilt; Fiber Arts; Patterns; Quilts/Quilt Designs

#### Janome and City Vac & Sew

www.cityvacandsew.com

THURSDAY, 1:00 - 2:00 PM (PST) SATURDAY, 1:00 - 2:00 PM (PST)

Sewing machines, embroidery machines, quilting machines, longarms, sergers, parts and notions, sewing furniture, software.

Embroidery; Home Decor Sewing; Machine Repair & THURSDAY, 2:00 - 3:00 PM (PST) Maintenance; Machines & Equipment; Notions & Tools; Quilts/Quilt Designs; Sewing Furniture and/or Organization; Software

#### June Tailor Inc.

www.junetailor.com

WEDNESDAY, 1:00-2:00 PM (PST) THURSDAY, 12:00-1:00 PM (PST)

Quilt As You Go printed batting, rulers & notions

Bags; Batting & Stuffing; Classes, Instruction or Tutorials; Notions & Tools; Other: Printed Quilt Batting; Quilts/ Quilt Designs; Unique Materials; Sewing, Home Decor; Sewing, Non-Apparel

#### Nancy Zieman Productions

ShopNZP.com
 Shop

THURSDAY, 10:00-11:00 AM (PST) FRIDAY, 2:00-3:00 PM (PST)

Welcome to Nancy Zieman Productions at ShopNZP.com! Find all our favorite timesaving sewing notions, quilting tools, machine embroidery supplies, sewing patterns, bernette sewing machines, quality garment fabrics, knit fabrics, quilting fabrics, Nancy Zieman books, Stitch it! Sisters® Sewing Project Bundle Boxes, plus much more available at ShopNZP.com and also now also available at the NEW! Nancy Zieman Sewing Studio in downtown Beaver Dam, Wis.

Appliqué; Bags; Batting & Stuffing; Buttons; Classes, Instruction or Tutorials; Embellishments; Embroidery; Expo Specials; Fabric, Apparel & Garment Fabric, Garment; Fabric, Other; Fabric, Quilt; Fiber Arts; Home Decor Sewing; Machines & Equipment; Notions & Tools; Other: Sewing Project Bundle Boxes; Patterns, Apparel & Garment; Patterns; Publications & Media; Quilts/Quilt Designs; Ribbons & Trims; Sewing, Apparel & Garment; Sewing, Non-Apparel; Threads

#### NotJustQuiltZ LLC

www.notjustquiltz.com

THURSDAY, 4:00-5:00 PM (PST) SATURDAY, 2:00-3:00 PM (PST)

Australian Aboriginal fabrics by M&S Textiles, Australia; animal appliqué patterns and kits by Pattern Poole of Australia; quilt patterns and kits of BQ4. 5 and 6 by Maple Island Designs, Dorie Javier patterns, Atkinson Designs; bag patterns by Pink Sand Beach; scissors by Karen Kay Buckley; Magic Pins; Clover Chaco Liner; Dritz Seam Fix Tool.

Bags: Classes: Fabric Garment: Fabric Quilt: Instruction or Tutorials; Notions & Tools; Patterns; Quilts/Quilt Designs

#### Paradiso Designs

www.paradisodesigns.com

SATURDAY, 2:00-3:00 PM (PST)

Paradiso Designs is an independent sewing pattern/tutorial company for handbags and apparel. There are kits for handbag making and hand-dyed fabric for purchase, along with a unique variety of vintage trims and buttons. We hope to inspire you in your creative endeavors!

Apparel & Garment Fabric; Apparel & Garment Patterns; Apparel & Garment Sewing; Appliqué; Bags; Batting & Stuffing; Beading/Beads; Buttons; Classes; Dyes & Coloring; Embellishments; Embroidery; Expo Specials; Fabric, Garment; Home Decor Sewing; Instruction or Tutorials; Notions & Tools; Patterns; Ribbons& Trims; Unique Materials: Vintage

#### Pineapple Fabrics

pineapplefabrics.com

WEDNESDAY, 11:00 AM-12:00 PM (PST) THURSDAY, 11:00 AM - 12:00 PM (PST)

Pineapple Fabrics was conceived by a group of colleagues who had a creative vision to offer a wide range of pre-cut fabrics to anyone who loves to sew or wants to learn. Through the collaborative efforts of avid sewers, project designers, graphic artists, and fabric cutting/packaging specialists, the possibilities are endless. We sell precuts, exclusive Pineapple Packs, extra wide quilt backing, fabric by the yard, notions, Creative Grids Rulers, patterns and more. Pineapple Fabrics—sewing made easy!

Bags; Embellishments; Fabric, Quilt; Patterns; Quilts/ Quilt Designs; Threads











#### Professional Sewing Supplies • Sew Vintagely

www.profsewingsupplies.com

WEDNESDAY, 12:00-1:00 PM (PST) THURSDAY, 1:00 - 2:00 PM (PST)

Unique and quality notions, interfacings, and shoulder pads Made in Japan. Primary distributer of the chalk maker, Chakoner, the Extra fine sewing pins w/glass heads and several quality sewing tapes like the 3/8" Extra Fine Fusing Tape and 1/8" No-sew Basting Tape.

Apparel & Garment Fabric; Apparel & Garment Patterns; Apparel & Garment Sewing; Fabric, Garment; Notions & Tools; Patterns

#### Quality Sewing & Vacuum

😾 qualitysewing.com

WEDNESDAY, 10:00-11:00 AM (PST) THURSDAY, 10:00-11:00 AM (PST) FRIDAY, 10:00 - 11:00 AM (PST) SATURDAY, 10:00 - 11:00 AM (PST) SUNDAY, 10:00-11:00 AM (PST)

Sewing machines, quilting machines, embroidery machines, longarm quilting machines, sergers, sewing furniture, sewing and embroidery machines, sewing accessories, sewing feet, sewing tools, notions. PFAFF, Viking Husqvarna, Baby Lock, Juki, Brother, Grace.

Embroidery; Machines & Equipment; Machine Repair & Maintenance; Notions & Tools; Sewing Furniture and/ or Organization; Software; Threads

#### The Rain Shed, LLC

therainshed.com

WEDNESDAY, 9:00-10:00 AM (PST) THURSDAY, 9:00-10:00 AM (PST)

Apparel & Garment Fabric; Apparel & Garment Patterns; Bags; Batting & Stuffing; Buttons; Classes; Expo Specials; Fabric, Garment; Fabric, Other; Fabric, Quilt; Home Decor Sewing; Instruction or Tutorials; Non-Apparel Sewing; Notions & Tools; Other: Outdoor fabric; Patterns; Quilts/Quilt Designs; Ribbons& Trims; Threads; Unique Materials: Wool

#### Redline Embroidery Machines

www.redline1501.com

WEDNESDAY, 2:00-3:00 PM (PST) FRIDAY, 12:00-1:00 PM (PST)

Redline Embroidery Machines, Metro Embroidery Supplies, Glide Supplies, Mighty Hoops, Durkee Accessories.

Embroidery; Machines & Equipment; Threads

THURSDAY, 12:00-1:00 PM (PST) SATURDAY, 3:00-4:00 PM (PST)

Specialty garment fabrics, buttons, lace, embellishments, ribbon, organic cotton, hemp, linen, velvet, patterns, rayon, Art Gallery fabrics, Gutermann thread, Colonial Needle thread

Apparel & Garment Fabric; Apparel & Garment Patterns; Buttons: Embellishments: Fabric, Garment: Fabric, Other: Patterns; Ribbons & Trims

#### SewBatik

www.sewbatik.com

WEDNESDAY, 4:00-5:00 PM (PST) THURSDAY, 4:00-5:00 PM (PST)

SewBatik is the designer, importer, and direct marketer of unique batik fabrics, kits and fabric bundles. Our fabric offerings include: 100% Cotton 72" Jersey Knit Batik, 100% Rayon 45" Rayon Batik, 100% Cotton 115" Wide Batik, 100% Cotton 45" Nuance Gradation Batik. We also offer kits for garment sewists called "Fashion Duos", project kits for home furnishing items and a full range of notions.

Apparel & Garment Fabric: Apparel & Garment Patterns: Apparel & Garment Sewing; Bags; Embellishments; Expo Specials; Fabric, Garment; Fabric, Other; Fabric, Quilt; Home Decor Sewing; Notions & Tools; Patterns; Threads

#### SewTites

😾 sewtites.com

THURSDAY, 2:00-3:00 PM (PST) SATURDAY, 11:00 AM - 12:00 PM (PST)

SewTites magnetic sewing pins.

Notions & Tools

#### SewingPatternShop.com

sewingpatternshop.com

WEDNESDAY, 5:00-6:00 PM (PST) SATURDAY, 9:00-10:00 AM (PST)

Thousands of uncut vintage sewing patterns, many in multiple sizes. Whether you are looking to make authentic retro garments or mastering the art of timelessness, this shop has something for everyone.

Patterns; Vintage

#### Starlit Ouilts

www.starlitguilts.com

THURSDAY, 3:00-4:00 PM (PST) FRIDAY, 1:00-2:00 PM (PST)

Fabric, quilt patterns, notions, factory precuts, custom quilt kits.

Fabric, Quilt; Notions & Tools; Patterns; Quilts/Quilt Designs; Threads

#### Style Maker Fabrics

stylemakerfabrics.com

WEDNESDAY, 10:00-11:00 AM (PST) THURSDAY, 2:00-3:00 PM (PST)

Style Maker Fabrics offers a curated collection of garment fabrics of all types from beautiful printed rayons and luxurious sweater knits to jersey and ponte knits as well as classic basics such as corduroy, linens, cottons, flannels, boiled wool, and more. Style Maker Fabrics specializes in indie patterns selected especially for current fabric trends as well as a wide selection of notions, threads, buttons, and trims.

Apparel & Garment Fabric; Apparel & Garment Patterns; Apparel & Garment Sewing; Bags; Buttons; Classes; Embellishments; Expo Specials; Fabric, Garment; Fabric, Other; Instruction or Tutorials; Needlework; Notions & Tools; Patterns; Ribbons& Trims; Threads; Wool

#### Yazzii. Inc.

www.yazzii.com

WEDNESDAY, 2:00-3:00 PM (PST) THURSDAY, 2:00-3:00 PM (PST)

Yazzii Craft Storage Bags

Notions & Tools; Sewing Furniture and/or Organization



## Virtual Expo Schedule

Use this checklist to plan your Virtual Expo experience. Don't forget to buy your class tickets online beginning Jan. 11!

We recommend registering for Three & Four Needle classes that require a kit by February 4 to allow time for your kit to reach you before Expo.

### Wednesday

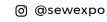
#### All times listed are Pacific Standard Time (PST).

	8:00 AM - 12:00 PM	4201	Get your Toddler Shirt Together
	8:00 AM - 12:00 PM	4204	Feathers in Free Motion
	8:00 AM - 12:00 PM	4206	Canceled
	8:00 AM - 12:00 PM	4208	All Buttoned Up
	8:00 AM - 12:00 PM	4213	Better, Faster Shirt Making
	8:00 AM - 12:00 PM	4215	Bow Loom Weaving
	8:00 AM - 12:00 PM	4218	Canceled
	8:00 AM - 12:00 PM	4220	Coverstitch Workshop
	9:00 - 9:45 AM	FS	Innovative Tools for Quilting Designed by Alex Anderson
	9:00 - 10:00 AM	Ä	Chalk Couture
	9:00 - 10:00 AM	Ä	Chambray Blues Sewing
	9:00 - 10:00 AM	Ä	The Rain Shed, LLC
	10:00 - 10:45 AM	FS	Canceled
	10:00 - 11:00 AM	Ä	BERNINA of Renton
	10:00 - 11:00 AM	Ä	Cutting Line Designs
	10:00 - 11:00 AM	Ä	Quality Sewing & Vacuum
	10:00 - 11:00 AM	Ä	Style Maker Fabrics
	11:00 - 11:45 AM	FS	Young at Heart: Pattern Adjustments for Women Over 50
	11:00 AM - 12:00 PM	Ä	FitNice
	11:00 AM - 12:00 PM	Ä	Pineapple Fabrics
	12:00 - 12:45 PM	FS	Fashion Forward Quilted Jackets
	12:00 - 1:00 PM	Ä	Professional Sewing Supplies

1:00 - 1:45 PM	FS	Grid Magic: How to Use Your Cutting Board as a Fitting Tool
1:00 - 2:00 PM	Þ	Featherweight Doctor
1:00 - 2:00 PM	Þ	June Tailor Inc.
1:00 - 5:00 PM	4203	Canceled
1:00 - 5:00 PM	4205	Embellished Patchwork Denim Jeans
1:00 - 5:00 PM	4209	Fun with Painters Tape and Appliqués
1:00 - 5:00 PM	4212	Adjustments for a Beautiful Bust
1:00 - 5:00 PM	4213	Better, Faster Shirt Making
1:00 - 5:00 PM	4217	Viking Knitting: Trichinopoly on a Dowel
1:00 - 5:00 PM	4219	Correcting Common Fit Challenges
1:00 - 5:00 PM	4220	Coverstitch Workshop
1:00 - 5:00 PM	4222	Sew-Along with S & J: Reversible Improv Fabric Tote
2:00 - 2:45 PM	FS	Embroidery Plus
2:00 - 3:00 PM	Ä	CraftOptics
2:00 - 3:00 PM	Æ	Redline Embroidery Machines
2:00 - 3:00 PM	Ä	Yazzii, Inc.
3:00 - 3:45 PM	FS	Rulerwork Tips for Any Machine
3:00 - 4:00 PM	Þ	Compass Moon Creations
4:00 - 5:00 PM	Þ	Bella Rose Quilts
4:00 - 5:00 PM	Þ	SewBatik
5:00 - 6:00 PM	Þ	Sewing Pattern Shop.com

New or changed time





## **Thursday**

### All times listed are Pacific Standard Time (PST).

П о.	:00 - 8:45 AM	1217	The Cascade Coatigan		1:00 - 2:00 PM	Þ	Professional Sewing Supplies
_	:00 - 8:45 AM	1217	The Cascade Coatigan SCHMETZ, What Needle Do I Use?		2:00 - 2:45 PM	1222	All About Skirts
<del>_</del>	:00 - 8:43 AM :00 - 10:30 AM	3208	The Chrissie Clutch		2:00 - 2:45 PM	1232	Dress Form Draping
<del>_</del>	:00 - 10:30 AM	3219	Adding Pizzazz to Your Patterns:		2:00 - 2:45 PM	FS	How to Transform Your Wardrobe
□ 8:	:00 - 10:50 AM	3219	Simple Pattern Making Techniques		2:00 - 2:45 PM	FS	Orphans into your Go-To Outfits!
□ 8:	:00 - 10:30 AM	3223	Make a T-Shirt Using Only Your Serger!		2:00 - 3:00 PM	Ä	Paradiso Designs
□ 8:	:00 - 10:30 AM	3237	Water Bottle and Phone Sling		2:00 - 3:00 PM	Ä	SewTites
□ 8:	:00 - 10:30 AM	3239	Frolicking Feet		2:00 - 3:00 PM	Ä	Style Maker Fabrics
□ 8:	:00 - 10:30 AM	3243	Collectible Teddy Bear Making		2:00 - 3:00 PM	Ä	Yazzii, Inc.
□ 8:	:00 - 10:30 AM	3246	Canceled		2:00 - 3:30 PM	2206	Thick Decorative Threads in your Sewing
□ 8:	:00 - 10:30 AM	3251	Fearless Zippers	_	200 / 70 514	7000	Machine & Serger? Yup—You can do it!
□ 9:	:00 - 9:45 AM	1209	Taking Fit to Fabulous		2:00 - 4:30 PM	3209	3D Wildflower Embroidery
□ 9:	:00 - 9:45 AM	1211	Ice Dyeing 101		2:00 - 4:30 PM	3214	Canceled
□ 9:	:00 - 9:45 AM	FS	Sewing Room Ergonomics		2:00 - 4:30 PM	3233	Zip Code Pillow
□ 9:	:00 - 10:00 AM	Ä	Chalk Couture		2:00 - 4:30 PM	3245	European Paper Stars
□ 9:	:00 - 10:00 AM	Ä	Esther's Fabrics		2:00 - 4:30 PM	3248	Canceled
□ 9:	:00 - 10:00 AM	ኳ	The Rain Shed, LLC		2:00 - 4:30 PM	3250	Serger Appliqué and Embroidery
□ 10	0:00 - 10:45 AM	1218	A Bag of Tricks: Using the Right Feet		2:00 - 4:30 PM	3252	More Sewing with Silk
□ 10	0:00 - 10:45 AM	1233	How Body Forms are Made		2:00 - 4:30 PM	3258	Pendleton Woolen Mill Store Rug Crochet
			and Why it Matters		3:00 - 3:45 PM	1206	Sew and Go: Portable Compact Sewing
□ 10	D:00 - 10:45 AM	FS	All Season Wardrobe Recipe: Five Base		3:00 - 3:45 PM	1225	Perfection in Ponte
□ 10	D:00 - 11:00 AM	Ä	Pieces plus Frosting on Top!  Dana Marie Design Co. and		3:00 - 3:45 PM	FS	Tips on Buying a New Sewing, Quilting or Embroidery Machine
		~	The Sewing Place		3:00 - 4:00 PM	Ä	From Marti Michell / Michell Marketing
	0:00 - 11:00 AM	<u>~</u>	Nancy Zieman Productions		3:00 - 4:00 PM	Ä	Starlit Quilts
<del>_</del>	D:00 - 11:00 AM	<u>.</u>	Quality Sewing & Vacuum		4:00 - 4:45 PM	1202	The Embroidered Quilt Story
<u> </u>	1:00 - 11:45 AM	1203	Sewing Machines, Needles and Threads, What You Need to Know		4:00 - 4:45 PM	1212	Armhole and Sleeve Relationships
□ 11:	:00 - 11:45 AM	1216	Tankini DIY		4:00 - 4:45 PM	FS	Hooping Solutions for Machine Embroidery
11:	:00 - 11:45 AM	FS	Curating a Handmade Wardrobe		4:00 - 5:00 PM	₽	NotJustQuiltZ, LLC
	:00 AM - 12:00 PM	ֹׁׁבַ	FitNice		4:00 - 5:00 PM	<del></del>	SewBatik
	:00 AM - 12:00 PM	₽	Indonesian Batiks				
<del>_</del>	:00 AM - 12:00 PM	₽	Pineapple Fabrics		5:00 - 5:45 PM	1215	Fit and Sew Custom Jeans
_	:00 AM - 1:30 PM	3205	Fit Your Belly and Your Booty		5:00 - 5:45 PM	1234	How to Fit a Dress Form to Your Body Shape
			in Draw String Pants		5:00 - 5:45 PM	FS	Sew and Quilt for the Holidays
	1:00 AM - 1:30 PM	3215	Sewing the Sulky Perfect Tee	_		ъ-	with the Stitch it! Sisters
	1:00 AM - 1:30 PM	3216	All The Secrets of Ice Dyeing		5:00 - 6:00 PM	д. Д	Bella Rose Quilts
_	1:00 AM - 1:30 PM	3227	Beginning Needle Felting		5:00 - 6:00 PM	 <u> </u>	Fit for Art Patterns
	:00 AM - 1:30 PM	3241	Sewing the Del Mar Dolman		5:00 - 7:30 PM	3207	Beginner Serging
	1:00 AM - 1:30 PM	3249	Canceled		5:00 - 7:30 PM	3210	Bee T-Shirt Embroidery
	2:00 - 12:45 PM	1210	The Doctor is IN the HOUSE		5:00 - 7:30 PM	3220	Pattern Alteration for Fit Challenges
	2:00 - 12:45 PM	1219	Addicted to BAGS!		5:00 - 7:30 PM	3226	Learn to Sew: Woodland Waxed Canvas + Leather Dopp Kit
	2:00 - 12:45 PM	FS	Pattern Making Software: Is It for You?		5:00 - 7:30 PM	3230	Wool Felt: An Intro to Wet
	2:00 - 1:00 PM	.— .⊟	The Decorating Diva	Ц	3.00 - 7.30 PM	3230	Felting Your Own Fabric
<del>_</del>	2:00 - 1:00 PM	.— .⊟	June Tailor Inc.		5:00 - 7:30 PM	3235	Textured Edge Blanket
	2:00 - 1:00 PM	Ä	Sew Vintagely		5:00 - 7:30 PM	3242	Beyond The Footlights
<del>_</del>	00 - 1:45 PM	1220	MORE Machine Quilting in Sections		6:00 - 6:45 PM	1205	Cool Featherweight
□ 1:0	00 - 1:45 PM	FS	How Should I Quilt This?	_			Gadgets and Gizmos
□ 1:0	00 - 2:00 PM	Ä	Billie's Designer Fabrics		6:00 - 6:45 PM	1230	Canceled
□ 1:0	00 - 2:00 PM	Ä	Chambray Blues Sewing				
□ 1:0	00 - 2:00 PM	Ä	Janome and City Vac & Sew				

New or changed time

## **Friday**

#### All times listed are Pacific Standard Time (PST).

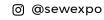
	8:00 - 8:45 AM	1217	The Cascade Coatigan
	8:00 - 8:45 AM	1227	Perfect Piping
	8:00 - 10:30 AM	3218	Watercolor Hand Painted Fabrics
П	8:00 - 10:30 AM	3222	Canceled
	8:00 - 10:30 AM	3223	Make a T-Shirt Using Only Your Serger!
	8:00 - 10:30 AM	3229	Potted Succulents Needle Felting
	8:00 - 10:30 AM	3236	Twisty Twirly Scarf
	8:00 - 10:30 AM	3253	Serge a Stunning Shrug
	9:00 - 9:45 AM	1207	Making Negative Positive!!
	9:00 - 9:45 AM	1223	Canceled
	9:00 - 10:30 AM	2204	Draping the Best Fitting Pants
	9:00 - 9:45 AM	FS	Creative Hemlines for Distinctive Garments
	9:00 - 10:00 AM	Ä	Esther's Fabrics
	10:00 - 10:45 AM	1210	The Doctor is in the House
	10:00 - 10:45 AM	1221	What Should I Do with this Fabric?
	10:00 - 10:45 AM	FS	Spiral Patchwork
	10:00 - 11:00 AM	Ä	Dana Marie Design Co. and The Sewing Place
	10:00 - 11:00 AM	Þ	Quality Sewing & Vacuum
	11:00 - 11:45 AM	1214	How Body Measurements Relate to your Pattern
	11:00 - 11:45 AM	1224	Canceled
	11:00 - 11:45 AM	FS	What do I do with Australian Aboriginal Fabric?
	11:00 AM - 12:00 PM	Ä	Indonesian Batiks
	11:00 AM - 12:30 PM	2201	How to Review and Negotiate a Licensing Contract
	11:00 AM - 1:30 PM	3204	Pin Tucks, Pin Tucks and Yes, More Pin Tucks!
	11:00 AM - 1:30 PM	3211	Stitch a Mini Landscape Pin
	11:00 AM - 1:30 PM	3212	Fast and Fun Fat Quarter Storage Containers
	11:00 AM - 1:30 PM	3238	Beautiful Basic Embroidery
	11:00 AM - 1:30 PM	3240	Perfect Bound Buttonholes
	11:00 AM - 1:30 PM	3244	Draping for Fashion and the Theater
	12:00 - 12:45 PM	1204	Tool School: Necessary Notions
	12:00 - 12:45 PM	1236	Perfection Pressing Techniques
	12:00 - 12:45 PM	FS	Openings and Closings
		~	The Deserting Dive
	12:00 - 1:00 PM	Ä	The Decorating Diva
	12:00 - 1:00 PM 12:00 - 1:00 PM	Ä	Redline Embroidery Machines

1:00 - 1:45 PM	1235	The Sleeve
1:00 - 1:45 PM	FS	Make Your Fabric Work!
1:00 - 2:00 PM	Ä	DittoForm
1:00 - 2:00 PM	Ä	Starlit Quilts
2:00 - 2:45 PM	1208	Achieving Success in Pattern Alteration
2:00 - 2:45 PM	1231	Canceled
2:00 - 2:45 PM	FS	Marti's Stash-Buster Hit Parade of Quilts
2:00 - 3:00 PM	Ä	CraftOptics
2:00 - 3:00 PM	Ä	Nancy Zieman Productions
2:00 - 3:30 PM	2205	Serger Specialty Feet
2:00 - 4:30 PM	3206	Zip it! Take Your Robe to the Next Level
2:00 - 4:30 PM	3213	Block Pouch
2:00 - 4:30 PM	3221	Pamela's Serger Club: Finishing Touch Topper or Robe
2:00 - 4:30 PM	3231	A-Door-Ables Sewing Room Banner
2:00 - 4:30 PM	3247	Canceled
2:00 - 4:30 PM	3255	Canceled
2:00 - 4:30 PM	3257	Make-Along with S & J: Sashiko Sampler Coaster Set
3:00 - 3:45 PM	1209	Taking Fit to Fabulous
3:00 - 3:45 PM	1226	Picking Perfect Prints
3:00 - 3:45 PM	FS	Innovative Tools for Quilting Designed by Alex Anderson
3:00 - 4:00 PM	Ä	Featherweight Doctor
4:00 - 4:45 PM	1213	From Picture to Pattern
4:00 - 4:45 PM	1228	SCHMETZ, What Needle Do I Use?
4:00 - 4:45 PM	FS	Embroidery Stabilizer Tips & Tricks
4:00 - 5:00 PM	Ä	French European, Inc.
5:00 - 5:45 PM	1206	Sew and Go - Portable Compact Sewing
5:00 - 5:45 PM	1229	Canceled
5:00 - 5:45 PM	FS	The Singer Featherweight Renaissance
5:00 - 6:00 PM	Ä	Cochenille Design Studio Software and Design Aids
5:00 - 6:00 PM	Ä	Feather Your Nest Quilt Store
5:00 - 6:30 PM	2202	How to Take Action Against a Copycat
5:00 - 7:30 PM	3217	Pleather Handbag Sewing Techniques
5:00 - 7:30 PM	3225	Learn to Sew: Waxed Canvas and Leather Portsmith Tote
5:00 - 7:30 PM	3228	Felting Wool Dryer Balls
5:00 - 7:30 PM	3234	Suede Bottom Slippers
5:00 - 7:30 PM	3254	Sew Knits with Confidence

New	or c	han	aed	time

	-			
FS	Free Stage	₽	Virtual Vendor Floor	





## Saturday

#### All times listed are Pacific Standard Time (PST).

□ 8:00 - 8:45 AM	1203	Sewing Machines, Needles and		12:00 - 1:00 PM	Ä	French European, Inc.
_	Threads, What You Need to Know			1:00 - 1:45 PM	1224	Canceled
□ 8:00 - 10:30 AM	3205	Fit Your Belly and Your Booty in Draw String Pants		1:00 - 1:45 PM	FS	Canceled
□ 8:00 - 10:30 AM	3220	Pattern Alteration for Fit Challenges		1:00 - 1:45 PM	FS	Kids Can Sew Showcase
□ 8:00 - 10:30 AM	3222	Make a Stylish Bow Tote		1:00 - 2:00 PM	Ä	From Marti Michell / Michell Marketing
□ 8:00 - 10:30 AM	3237	Water Bottle and Phone Sling		1:00 - 2:00 PM	Ä	Janome and City Vac & Sew
□ 8:00 - 10:30 AM	3243	Collectible Teddy Bear Making		2:00 - 2:45 PM	1225	Perfection in Ponte
□ 8:00 - 10:30 AM	3248	Canceled		2:00 - 2:45 PM	1227	Perfect Piping
□ 8:00 - 10:30 AM	3251	Fearless Zippers		2:00 - 2:45 PM	1233	Canceled
9:00 - 9:45 AM	1207	Making Negative Positive!!		2:00 - 3:30 PM	2203	Nuts and Bolts of Selling Online
9:00 - 9:45 AM	1218	A Bag of Tricks: Using the Right Feet		2:00 - 4:30 PM	3208	The Chrissie Clutch
9:00 - 9:45 AM	FS	Notions for Fashion		2:00 - 4:30 PM	3210	Bee T-Shirt Embroidery
9:00 - 10:00 AM	.s ⊢	Compass Moon Creations		2:00 - 4:30 PM	3228	Felting Wool Dryer Balls
9:00 - 10:00 AM	. <del>.</del>	SewingPatternShop.com		2:00 - 4:30 PM	3233	Canceled
☐ 10:00 - 10:45 AM	1221	What Should I Do with this Fabric?		2:00 - 4:30 PM	3245	European Paper Stars
☐ 10:00 - 10:45 AM	1234	How to Fit a Dress Form		2:00 - 4:30 PM	3246	Canceled
□ 10:00 - 10:43 AIM	1234	to Your Body Shape		2:00 - 4:30 PM	3256	Kogin Sashiko Essentials
☐ 10:00 - 10:45 AM	FS	How To Sew Art Simple,		2:00 - 3:00 PM	Ä	NotJustQuiltZ, LLC
		Fun and Amazing!		2:00 - 3:00 PM	Ä	Paradiso Designs
☐ 10:00 - 11:00 AM	<del>.</del>	BERNINA of Renton		3:00 - 3:45 PM	1202	The Embroidered Quilt Story
☐ 10:00 - 11:00 AM	Ä	Quality Sewing & Vacuum		3:00 - 3:45 PM	1219	Addicted to BAGS!
☐ 11:00 - 11:45 AM	1216	Tankini DIY		3:00 - 3:45 PM	FS	Hooping Solutions for
☐ 11:00 - 11:45 AM	1220	MORE Machine Quilting in Sections				Machine Embroidery
☐ 11:00 - 11:45 AM	FS	Learn to Draw with Thread		3:00 - 4:00 PM	Ä	Fit for Art Patterns
☐ 11:00 AM - 12:00 PM		Billie's Designer Fabrics		3:00 - 4:00 PM	Ä	Sew Vintagely
☐ 11:00 AM - 12:00 PM	N ∄	SewTites		4:00 - 4:45 PM	1205	Cool Featherweight Gadgets and Gizmos
☐ 11:00 AM - 1:30 PM	3201	Kid Made: Funny Face Zipper Pouches		4:00 - 4:45 PM	1222	All About Skirts
☐ 11:00 AM - 1:30 PM	3214	Cancelled		4:00 - 4:45 PM	FS	Rulerwork Tips for Any Machine
☐ 11:00 AM - 1:30 PM	3215	Sewing the Sulky Perfect Tee		5:00 - 5:45 PM	1211	Ice Dyeing 101
☐ 11:00 AM - 1:30 PM	3216	All The Secrets of Ice Dyeing		5:00 - 5:45 PM	1211	Fit and Sew Custom Jeans
☐ 11:00 AM - 1:30 PM	3224	Twin River Bracelet		5:00 - 7:30 PM	3202	Canceled
☐ 11:00 AM - 1:30 PM	3226	Learn to Sew: Woodland Waxed Canvas + Leather Dopp Kit		5:00 - 7:30 PM	3219	Adding Pizzazz to your Patterns:
☐ 11:00 AM - 1:30 PM	3241	Sewing the Del Mar Dolman	_	3.00 7.30 1 111	52.5	Simple Pattern Making Techniques
☐ 11:00 AM - 1:30 PM	3242	Beyond The Footlights		5:00 - 7:30 PM	3223	Canceled
☐ 12:00 - 12:45 PM	1212	Armhole and Sleeve Relationships		5:00 - 7:30 PM	3249	Canceled
☐ 12:00 - 12:45 PM	FS	Mastering Bag Hardware		5:00 - 7:30 PM	3250	Serger Appliqué and Embroidery
☐ 12:00 - 1:00 PM	`₽	Cutting Line Designs		5:00 - 7:30 PM	3252	MORE Sewing with Silk
☐ 12:00 - 1:00 PM	<b>∄</b>	DittoForm		5:00 - 5:45 PM	FS	Sew Garments that Scratch your Creative Itch

New or changed time	
<b>FS</b> Free Stage	Ħ Virtual Vendor Floor

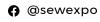
### **Sunday**

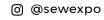
#### All times listed are Pacific Standard Time (PST).

8:00 - 8:45 AM	1236	Perfection Pressing Techniques
8:00 - 10:30 AM	3207	Beginner Serging
8:00 - 10:30 AM	3211	Canceled
8:00 - 10:30 AM	3213	Block Pouch
8:00 - 10:30 AM	3217	Pleather Handbag Sewing Techniques
8:00 - 10:30 AM	3234	Suede Bottom Slippers
8:00 - 10:30 AM	3239	Frolicking Feet
8:00 - 10:30 AM	3254	Sew Knits with Confidence
8:00 AM - 12:00 PM	4202	Beyond the Basics in Free Motion Quilting
8:00 AM - 12:00 PM	4211	The Upscale Fence Rail: A Quick Quilt for Any Reason or Any Season
8:00 AM - 12:00 PM	4214	Easy Tee that Fits Me
8:00 AM - 12:00 PM	4216	Pine Needle Basketry
9:00 - 9:45 AM	1235	The Sleeve
9:00 - 9:45 AM	FS	Tips on Buying a New Sewing, Quilting or Embroidery Machine
9:00 - 10:00 AM	Ä	Cochenille Design Studio Software and Design Aids
10:00 - 10:45 AM	1223	Canceled
10:00 - 10:45 AM	FS	Sewing with Sustainability
10:00 - 11:00 AM	Ä	Artisan Space
10:00 - 11:00 AM	Ä	Quality Sewing & Vacuum
11:00 - 11:45 AM	1232	Dress Form Draping
11:00 - 11:45 AM	FS	Embroidery Stabilizer Tips & Tricks
11:00 AM - 12:00 PM	Þ	Artisan Space
11:00 AM - 1:30 PM	3203	Kid Made: Reversible Knot Tote
11:00 AM - 1:30 PM	3206	Canceled
11:00 AM - 1:30 PM	3218	Watercolor Hand Painted Fabrics

11:00 AM - 1:30 PM	3225	Learn to Sew: Waxed Canvas and Leather Portsmith Tote
11:00 AM - 1:30 PM	3232	Simple Tote
11:00 AM - 1:30 PM	3247	Canceled
11:00 AM - 1:30 PM	3255	Anne's Adaptable Ensemble: The Pattern for Every Occasion
12:00 - 12:45 PM	1231	Canceled
12:00 - 12:45 PM	FS	Fashion Parade of Design and Technique in Garments
12:00 - 1:00 PM	Ä	Feather Your Nest Quilt Store
1:00 - 1:45 PM	1214	How Body Measurements Relate to your Pattern
1:00 - 1:45 PM	FS	Super Serger Techniques
1:00 - 5:00 PM	4210	Jelly Bean Pillow
1:00 - 5:00 PM	4221	Serger Essentials: Master the Basics & Beyond
2:00 - 2:45 PM	1204	Tool School: Necessary Notions
2:00 - 4:30 PM	3204	Pin Tucks, Pin Tucks and Yes, More Pin Tucks!
2:00 - 4:30 PM	3209	3D Wildflower Embroidery
2:00 - 4:30 PM	3212	Fast and Fun Fat Quarter Storage Containers
2:00 - 4:30 PM	3221	Pamela's Serger Club: Finishing Touch Topper or Robe
2:00 - 4:30 PM	3240	Perfect Bound Buttonholes
2:00 - 4:30 PM	3244	Draping for Fashion and the Theater
2:00 - 4:30 PM	3253	Serge a Stunning Shrug
2:00 - 2:45 PM	FS	Notable Knits: Pieced and Embellished
3:00 - 3:45 PM	1230	Canceled
4:00 - 4:45 PM	1201	Line 'Em Up

FS	Free Stage	$\Xi$	Virtual Vendor Floor	













Ticket sales start Jan.11.

Join Sewing Enthusiasts Everywhere

Mar. 2-62022



866-554-8559 sewexpo@wsu.edu www.sewexpo.com

Sewing & Stitchery Expo 2606 West Pioneer Puyallup, WA 98371





Produced by

